

HILLSIDE LIVING MEETS ELEVATED LUXURY



HAUS ON HANDY.





# HOW YOU LIVE IS AS IMPORTANT AS WHERE YOU LIVE

Designed to complement the scale and architecture of the iconic Tower House and to optimise the unique hillside, the two towers of Haus on Handy feature functional balconies, terraces and a Sky Garden. A perfect balance of form and function, the façade is draped in warm colour tones, resembling timber and terracotta. Lushly landscaped paths and gardens link the Club Haus on top of Mount Sophia to your home.



HERE'S TO THE HEART OF THE CITY

#### AND HERE'S TO ITS FUTURE\*

**Dhoby Ghaut** - a lifestyle zone nestled in lush greenery for enthralling festivals, fashion shows and more. What's not to get excited about?

**Orchard Road** - an urban corridor with excitement ranging from trendy F&B and retail pop-up stores to vibrant arts & entertainment events. Now that's something you won't want to get away from.





Plaza Singapura



rchard Road

# EYDAYS ARE THE EVERYDAY HERE



1arina Bay

#### **AMENITIES**



#### MRT (2-MIN WALK)

DHOBY GHAUT MRT (INTERCHANGE)



#### **SHOPPING MALLS**

PLAZA SINGAPURA
THE CATHAY
313@SOMERSET
NGEE ANN CITY
THE PARAGON
ION ORCHARD
CINELEISURE ORCHARD
RAFFLES CITY
MARINA BAY SANDS
BUGIS+
BUGIS JUNCTION



#### **CULTURAL INSTITUTIONS**

NATIONAL MUSEUM OF SINGAPORE SINGAPORE ART MUSEUM SINGAPORE NATIONAL GALLERY



#### **SCHOOLS**

ST. MARGARET'S PRIMARY SCHOOL
ANGLO-CHINESE SCHOOL (JUNIOR)
SCHOOL OF THE ARTS
SINGAPORE MANAGEMENT UNIVERSITY
LASALLE COLLEGE OF THE ARTS
NANYANG ACADEMY OF FINE ARTS



#### **PARKS**

MOUNT EMILY PARK
FORT CANNING PARK
SINGAPORE BOTANIC GARDENS



#### **FINANCIAL HUB**

CENTRAL BUSINESS DISTRICT

# THE VICINITY



# HORIZONS THAT REACH AS FAR AS YOUR AMBITIONS

Just a 2-min walk to Dhoby Ghaut MRT Interchange and Plaza Singapura

# HEART SAYS "HAVE IT ALL", LEGS ARE ONE STEP AHEAD



With a host of shopping malls, parks, eateries and so much more just nearby, you're never going to have to travel far to get what your heart's after. And even if you do, Dhoby Ghaut MRT Interchange is a mere two-minute walk away.



# HERE, THE FUTURE IS BRIGHTER

Give your young ones a head start at St. Margaret's Primary School or Anglo-Chinese School (Junior) and before you know it they'll be on the Dean's List at the Singapore Management University. More inspired by the Art District than law and business? The Nanyang Academy of Fine Arts is just a few streets away.



Within 1km of St. Margaret's Primary School

# HEAD OVER HEELS FOR THE ARTS?

Concert halls, art galleries, architecture. For some, it's a dream. For you, it's simply life in the Art District.



# HIDE AND SEEK OR FIND YOURSELF

Need a break from the hustle and bustle of the city? Enjoy the breeze of Mount Emily Park or throw a private picnic with your friends at Fort Canning Park. There's no shortage of green spaces right here in the city.



Picnic with friends at Fort Canning Park

# 

# AND HOME PERFECTLY HARMONISED

The Tower House has been a landmark at the pinnacle of Mount Sophia for more than a century. Upgraded with the latest fittings and adding a sensible touch of luxury, we continue to conserve its rich history by bringing you the heritage bungalow Club Haus.



# WHERE YOU LIVE.

THE EXCEPTIONAL SERVICE IS JUST THE START.

Befitting its exclusive settings, you can enjoy a suite of Premier Residential Services\*. Be it handling your deliveries or receiving your laundry, we'll be there for it all when you're not. And when you are there, we've got every convenience covered - we even provide gym towels when you decide to take on a workout.




# CLUB HAUS

# OR HANG OUT

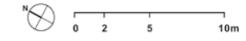


Pursue your hobbies (or hey, start a new one) at the three studios designated to your health and fitness. Wind down with a stroll through the Heritage Alley and be proud of where you are today.




# LEVEL 1

- 27 Premier Residential Services
- 28 Management Office
- 29 Heritage Alley
- **30** Freeform Studio
- 31 Power Studio
- **32** Gym Studio




# CLUB HAUS



THE CLUBS. ALL 4 OF THEM.

The neighbourhood offers plenty of nightlife and entertainment choices. Closer to home, an alternate club experience awaits at your own Club Haus. Chill out with your friends at Club Suite, Club Gourmet, Club Visual and Club Lounge in century-old rooms that once hosted the grandest parties of the past. The hilltop vistas of the city from the heritage-rich Verandah never get old. But don't just take our word for it.





# LEVEL 2

- 33 Club Lounge
- 34 Club Visual
- 35 Club Gourmet
- **36** Club Suite
- **37** Pantry
- 38 Attic




# OUTDOOR SPACES

# HORTI CULTURE

# DEFINED BY WHAT'S AROUND YOU

In a city so green, you'll find that nature always follows you home. Hang out, relax and take in the fresh air.

What's more, enjoy the tranquility at the Nutmeg Terrace, Coffee Avenue, Clove Alcove and Areca Alcove.









# YOU WANT IT - WITH ENOUGH ROOM FOR IMAGINATION

Take your pick from our range of 1-bedroom to 3-bedroom dual key apartments.

Live it up with Saturday night gatherings of good food and Netflix, enjoy chill-out Sundays on your own or even transform your living room into a home office – the perfect place to make a living. When you need to attend that weekly status update meeting, the CBD's just a short drive away.

Whatever it is, you can now add 'staying home' to your list of favourite things to do in town.

# INTERIOR OW ABOUT A RECIPE FOR DELIGHT? Breakfast in the afternoon or a grown-up dinner party? Spice it up in this kitchen, fully equipped with a V-Zug cooker hood, hob and oven. An integrated fridge and washer-dryer by Bosch, will see to keeping your groceries and clothes fresh. DINING For Illustration Only



# HANDS OFF THE ALARM CLOCK

Go ahead. Sleep in.

#### SMART HOME

# HIGH-TECH MEETS THE HIGH LIFE

Controlling each and every day means having control of each and every convenience. With the presence of a Smart Hub in every unit, you can enjoy remote control of all your smart devices from your mobile phone.

#### **SMART HOME**



# SMART HOME GATEWAY WITH IP CAMERA

Connects all smart appliances, allowing you to remotely control them via the Smart Home app on your mobile device. Built-in IP Camera also allows remote monitoring of home.



#### **SMART VOICE ASSISTANT**

Handsfree control of your smart home devices. Built-in Smart Voice Assistant means you can also ask about the news, weather, traffic; set reminders; play music; and more.



#### **SMART LIGHTING CONTROL**

Schedule the lights to be switched on/ off automatically or remotely check if you have forgotten to turn them off.



#### SMART DIGITAL LOCKSET

Lock and unlock the door via card, pin, key or mobile app remotely.



#### SMART AIR-CONDITIONER CONTROL

Turn on the air conditioning remotely and have the home cooled in preparation for your return.



#### SMART DOOR BELL WITH BUILT-IN CAMERA

See and communicate with your guests via mobile app with push notifications.





#### SMART BOOKING

Check if facilities are available and book them at your convenience.
Allows you keyless access too.



#### SMART PARCEL

Parcel station sized to accept packages as well as letters, and sends you an alert to retrieve them.



#### **SMART AUDIO VIDEO INTERCOM**

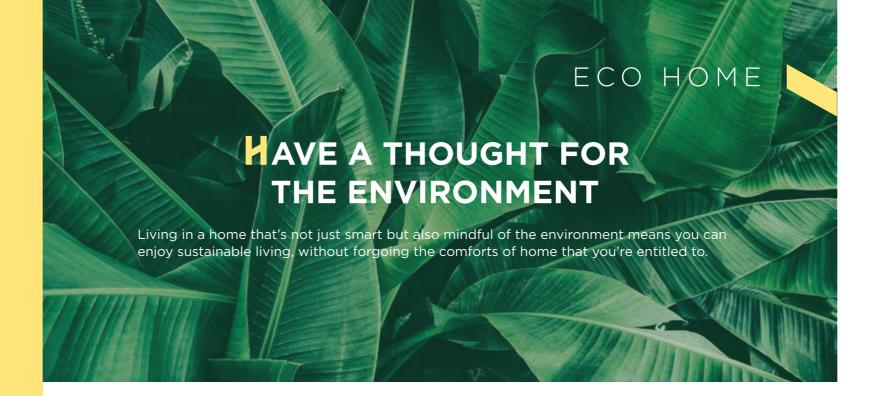
Expecting guests? See who has arrived at the lift lobby or side gates and let them in with a simple tap on your mobile device.



#### SMART INVITE

Allow your visitors entry to the development with a QR invite that the guards can scan and verify.







#### **ENERGY-EFFICIENT DESIGN**

- Buildings oriented for good natural ventilation in the common areas and residential units
- Building facade designed with high-performance glazing to lower solar heat gain
- High solar reflectance index finishing to reduce the localised urban heat island effect



# ENVIRONMENTAL QUALITY AND PROTECTION

- Extensive use of environmentally friendly and sustainable materials certified by Singapore Green Labelling Scheme
- Low volatile organic compound paint for all internal walls to ensure healthy indoor air quality
- Use of plant species unique to the location's historical botanical timeline



#### **ENERGY-EFFICIENT FEATURES**

- Energy-efficient air conditioning system for all residential units
- Efficient lighting design by use of LED and provision of motion sensors
- Energy-efficient lifts with regenerative drive, VVVF (variable voltage variable frequency) drive and sleep function mode
- Mechanically ventilated car park with fume extraction system



#### OTHER GREEN INITIATIVES

- Provision of sheltered bicycle parking lots to promote green transport and healthy lifestyle
- Recycling bins separating paper, glass and plastic
- Smart home with smart community system for residents' comfort and convenience
- Pneumatic waste system for waste disposal
- · Roof ready to install solar panel
- Biophilic design with extensive greenery, natural daylighting and ventilation at common areas and residential units



#### WATER-EFFICIENT FEATURES

- Automatic water-efficient irrigation system with rain sensor control at 50% of landscape area
- Water-efficient sanitary fittings in all residential units



# SINGAPORE'S TRUSTED PROPERTY PIONEER SINCE 1963

City Developments Limited (CDL)
is a leading global real estate operating
company with a network spanning 103 locations
in 29 countries and regions.

With a proven track record of over 55 years in real estate development, investment and management, CDL has developed over 43,000 homes and owns over 18 million square feet of lettable floor area globally. Its diversified global land bank offers 4.1 million square feet of developable gross floor area.

# SCHEMATIC DIAGRAM

# 2-min walk to Plaza Singapura and Dhoby Ghaut MRT Please note that the renderings of the units as shown are for illustrative purposes only and are not drawn to scale. Position of fixtures, equipment and loose furniture are illustrative and subject to change. The shading and outline of the unit type only applies to typical units. The boundary lines of the units set out here are not to be taken as a factual representation of the actual units. Kindly refer to the approved BP plans for the actual unit outline/boundary lines.

#### **LEGEND**

#### ARRIVAL

1 Arrival on Handy A

2 Club Haus Arrival

#### SOCIAL

3 BBQ Pavilion

4 Club Haus

5 Garden Swing

6 Lawn

7 Amphitheatre

#### NATURE

8 Nutmeg Terrace

9 Coffee Avenue10 Clove Alcove

11 Areca Alcove

12 Garden Link

#### LEISURE

13 Lap Pool

14 Pool Deck15 In-Pool Chaise

16 Spa Retreat

17 Vivarium Deck

18 Kids Pool

19 Kids Playground

# 20 Outdoor Rain Shower SKY GARDEN

21 Yoga Lawn

22 Sky Fitness

23 Rooftop Lounge

24 Clove Deck

25 Nutmeg Garden26 Garden Seats

#### **ANCILLARY**

A Side Gate

B Guardhouse\*\*

C Bin Centre\*\*

D Substation\*\*

E Genset\*\*\*

F Fire Engine Access

•••• Water Tank Locations

-- Outline of Block 30

\*\* Below Podium

\*\*\* Above Block 30

# 28 Handy Road Singapore 229240

Unit Level	1	2	3	4	5	6	7	8	9	10	11	12	13	14
12	B5(d)	B6(d)	A4Sd(d)	A3(d)	A3(d)	A4Sc(d)	A4Sb(d)	C2(d)	C1(d)	B8S(d)	B3(d)	B4(d)	B11S(d)	A2b(d)
11	B5	В6	A4Sd	A3	A3	A4Sc	A4Sb	C2	C1	B8S	В3	B4	B11S	A2b
10	B5	В6	A4Sd	А3	A3	A4Sc	A4Sb	C2	C1	B8S	В3	B4	B11S	A2b
9	B5	В6	A4Sd	A3	A3	A4Sc	A4Sb	C2	C1	B8S	В3	B4	B11S	A2b
8	B5	В6	A4Sd	A3	A3	A4Sc	A4Sb	C2	C1	B8S	В3	B4	B11S	A2b
7	B5	В6	A4Sd	A3	A3	A4Sc	A4Sb	C2	C1	B8S	В3	B4	B11S	A2b
6	B5	В6	A4Sd	А3	A3	A4Sc	A4Sb	C2	C1	B8S	В3	B4	B11S	A2b
5	B5	В6	A4Sd	A3	A3	A4Sc	A4Sb	C2	C1	B8S	В3	B4	B11S	A2a
4	B5	В6	A4Sd	А3	A3	A4Sc	A4Sb	C2	C1	B8S	В3	B4	B11S	A2a
3	B5(p)	B6(p)	A4Sd(p)	A3(p)	A3(p)	A4Sc(p)	A4Sb(p)	C2(p)	C1(p)	B8S(p)	B3(p)	B4(p)	B11S(p)	A2a
2	Carpark													
1	Carpark													

#### 30 Handy Road Singapore 229241

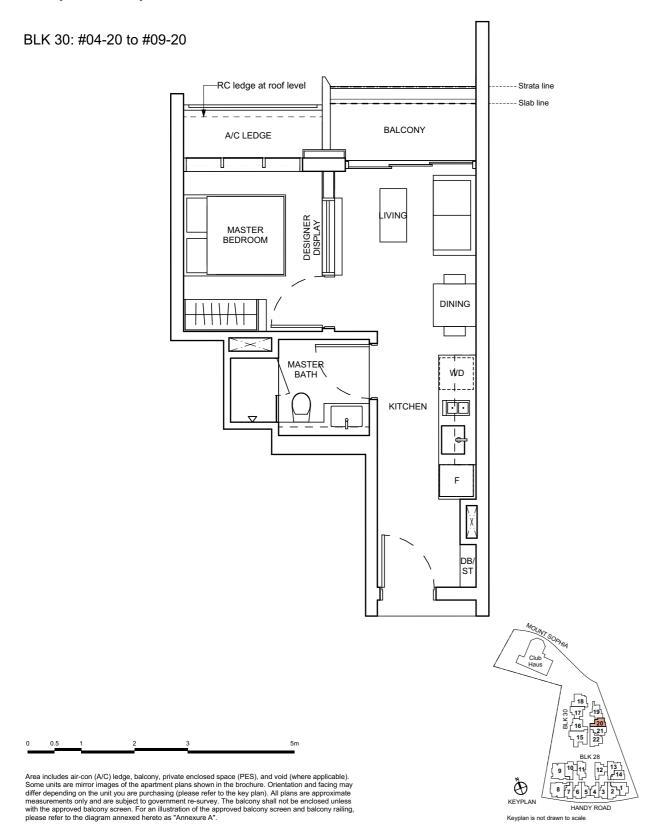
Unit Level	15	16 17		18	19	20	21	22				
9	C3DK	B9S	B2	B10S	B1	A1	A4Sa	B7				
8	C3DK	B9S	B2	B10S	B1	A1	A4Sa	B7				
7	C3DK	B9S	B2	B10S	B1	A1	A4Sa	B7				
6	C3DK	B9S	B2	B10S	B1	A1	A4Sa	B7				
5	C3DK	B9S	B2	B10S	B1	A1	A4Sa	B7				
4	C3DK	B9S	B2(p)	B10S(p)	B1	A1	A4Sa	B7				
	Void											
3	Landscape Deck											
2	Carpark											
1	Carpark											

#### Legend



#### TYPE A1

42 sq m / 452 sq ft

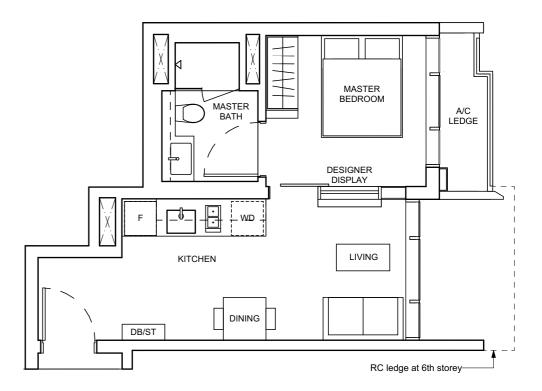


# 1 - BEDROOM

#### TYPE A2a

39 sq m / 420 sq ft

BLK 28: #03-14 to #05-14





Area includes air-con (A/C) ledge, balcony, private enclosed space (PES), and void (where applicable). Some units are mirror images of the apartment plans shown in the brochure. Orientation and facing may differ depending on the unit you are purchasing (please refer to the key plan). All plans are approximate measurements only and are subject to government re-survey. The balcony shall not be enclosed unless with the approved balcony screen. For an illustration of the approved balcony screen and balcony railing, please refer to the diagram annexed hereto as "Annexure A".



Keyplan is not drawn to scale

#### TYPE A2b

44 sq m / 474 sq ft


BLK 28: #06-14 to #11-14

# TYPE A2b(d)

**52 sq m / 560 sq ft**Including strata void area of 8 sqm / 86 sqft above living.
Approximate 5.03 m floor to ceiling height at living.

BLK 28: #12-14

#### RC ledge at roof level MASTER BEDROOM A/C | LEDGE MASTER DESIGNER DISPLAY dotted line denotes strata -void area of 8 sq m / 86 sq ft above living for Type A2b(d) LIVING KITCHEN BALCONY DINING DB/ST Strata line



Area includes air-con (A/C) ledge, balcony, private enclosed space (PES), and void (where applicable). Some units are mirror images of the apartment plans shown in the brochure. Orientation and facing may differ depending on the unit you are purchasing (please refer to the key plan). All plans are approximate measurements only and are subject to government re-survey. The balcony shall not be enclosed unless with the approved balcony screen. For an illustration of the approved balcony screen and balcony railing, please refer to the diagram annexed hereto as "Annexure A".

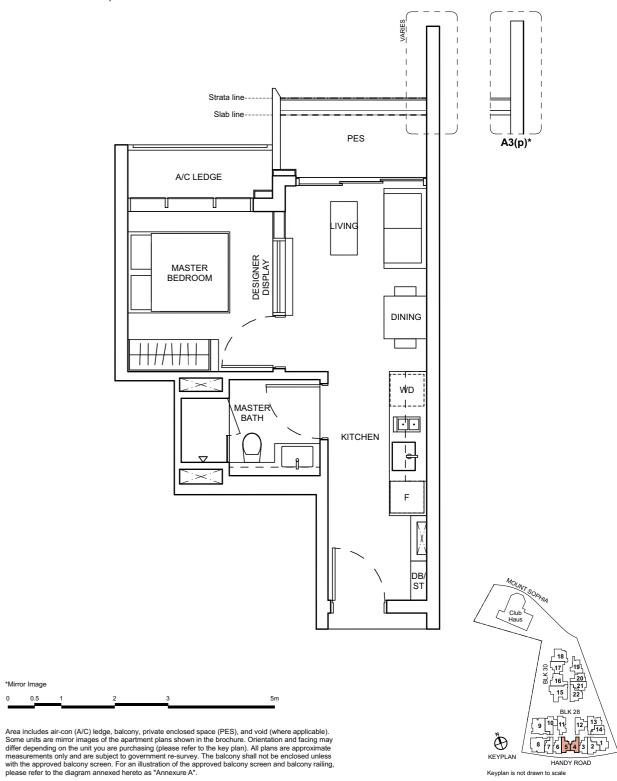


# 1 - BEDROOM

# TYPE A3(p)

43 sq m / 463 sq ft

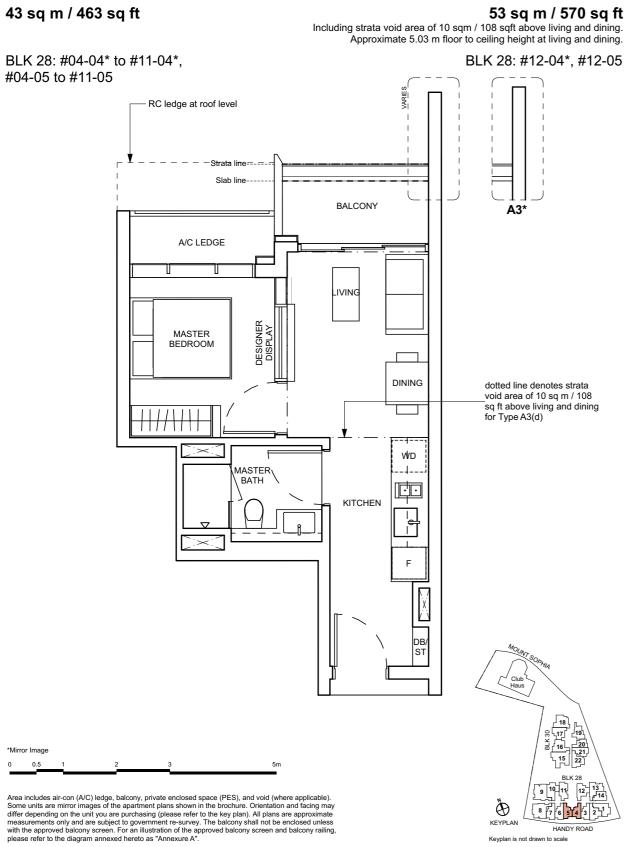
BLK 28: #03-04\*, #03-05



#### TYPE A3

# TYPE A3(d)

43 sq m / 463 sq ft



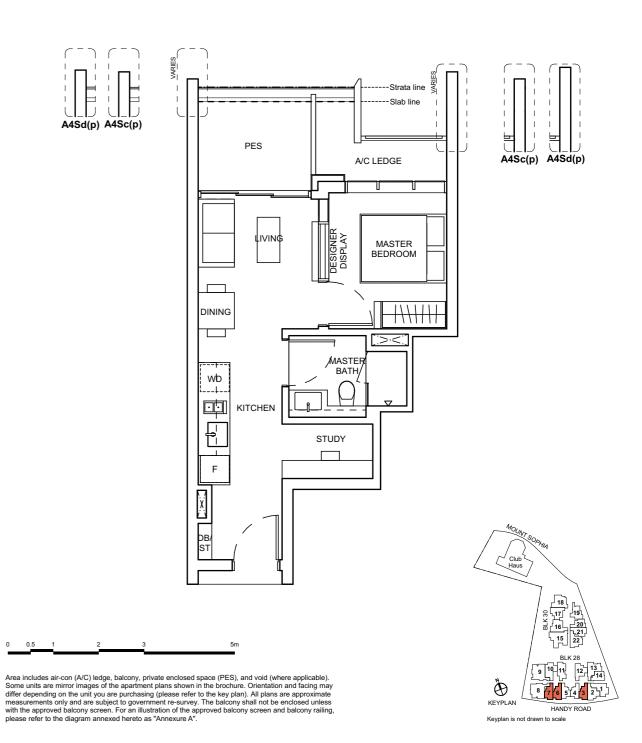
# 1 - BEDROOM + STUDY

# TYPE A4Sb/c/d(p)

48 sq m / 517 sq ft

BLK 28:

A4Sb(p): #03-07 A4Sc(p): #03-06 A4Sd(p): #03-03



#### TYPE A4Sa/b/c/d

# TYPE A4Sb/c/d(d)

48 sq m / 517 sq ft

A4Sb(d): #12-07 A4Sc(d): #12-06

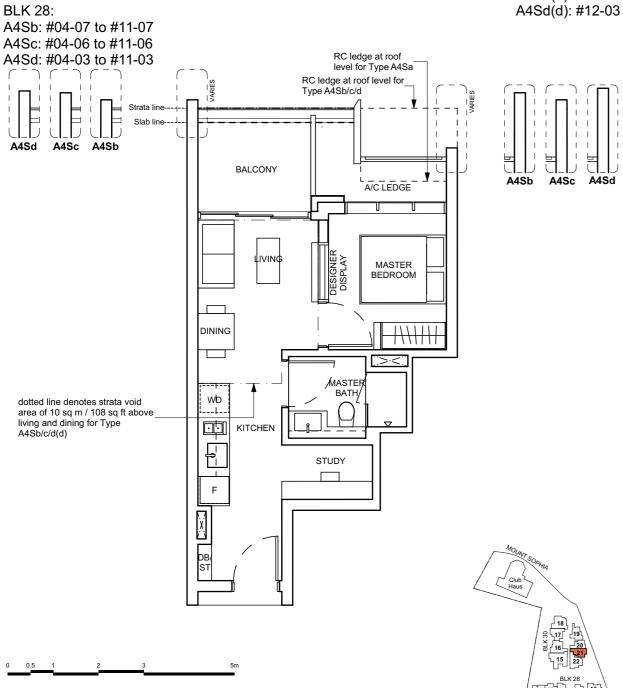
58 sq m / 624 sq ft
Including strata void area of 10 sqm / 108 sqft above living and dining.
Approximate 5.03 m floor to ceiling height at living and dining.

BLK 30:

A4Sa: #04-21 to #09-21

BLK 28:

A4Sb: #04-07 to #11-07



Area includes air-con (A/C) ledge, balcony, private enclosed space (PES), and void (where applicable). Some units are mirror images of the apartment plans shown in the brochure. Orientation and facing may differ depending on the unit you are purchasing (please refer to the key plan). All plans are approximate measurements only and are subject to government re-survey. The balcony shall not be enclosed unless with the approved balcony screen. For an illustration of the approved balcony screen and balcony railing, please refer to the diagram annexed hereto as "Annexure A".

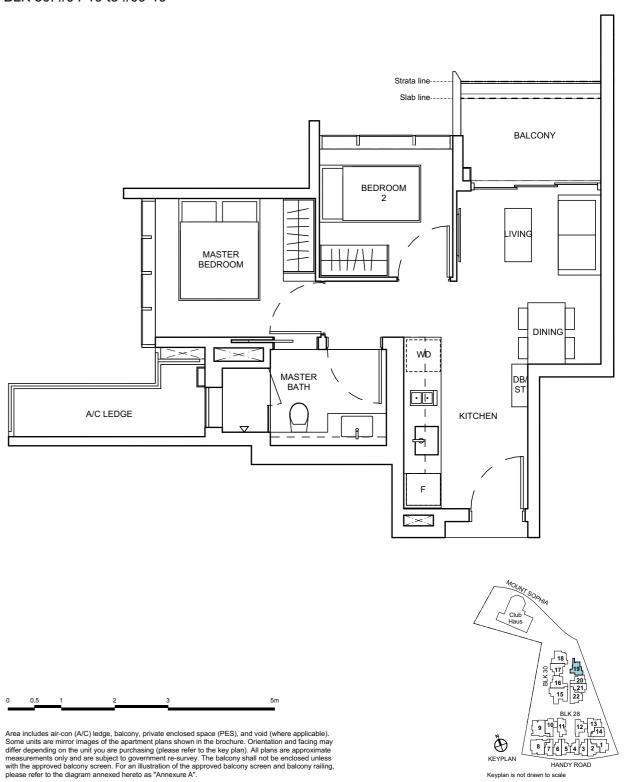


# 2 - BEDROOM

#### TYPE B1

55 sq m / 592 sq ft

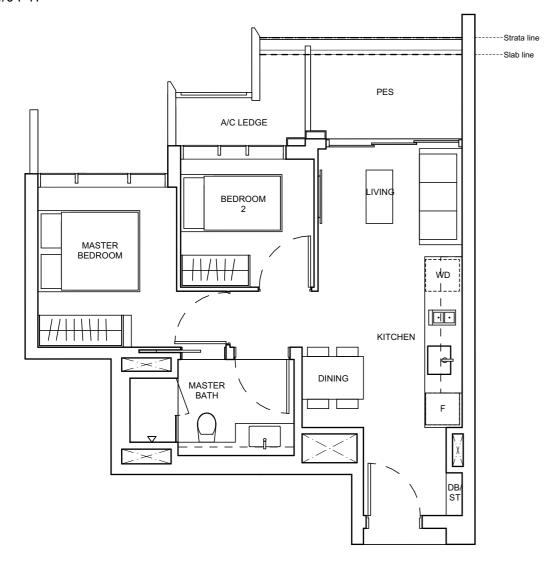
BLK 30: #04-19 to #09-19



# TYPE B2(p)

56 sq m / 603 sq ft

BLK 30: #04-17





Keyplan is not drawn to scale

Ven includes air con /A/C\ladas helseny private analogad cases /PES\ and vaid (when

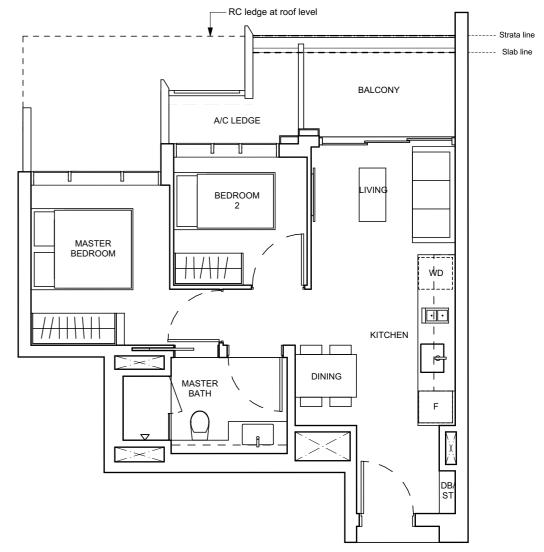
Area includes air-con (A/C) ledge, balcony, private enclosed space (PES), and void (where applicable). Some units are mirror images of the apartment plans shown in the brochure. Orientation and facing may differ depending on the unit you are purchasing (please refer to the key plan). All plans are approximate measurements only and are subject to government re-survey. The balcony shall not be enclosed unless with the approved balcony screen. For an illustration of the approved balcony screen and balcony railing, please refer to the diagram annexed hereto as "Annexure A".

# 2 - BEDROOM

#### TYPE B2

56 sq m / 603 sq ft

BLK 30: #05-17 to #09-17





Area includes air-con (A/C) ledge, balcony, private enclosed space (PES), and void (where applicable). Some units are mirror images of the apartment plans shown in the brochure. Orientation and facing may differ depending on the unit you are purchasing (please refer to the key plan). All plans are approximate measurements only and are subject to government re-survey. The balcony shall not be enclosed unless with the approved balcony screen. For an illustration of the approved balcony screen and balcony railing, please refer to the diagram annexed hereto as "Annexure A".



Keyplan is not drawn to scale

# TYPE B3(p)

57 sq m / 614 sq ft BLK 28: #03-11 PES A/C LEDGE MASTER DINING MASTER BATH ₩D KITCHEN BEDROOM Area includes air-con (A/C) ledge, balcony, private enclosed space (PES), and void (where applicable). Some units are mirror images of the apartment plans shown in the brochure. Orientation and facing may differ depending on the unit you are purchasing (please refer to the key plan). All plans are approximate measurements only and are subject to government re-survey. The balcony shall not be enclosed unless with the approved balcony screen. For an illustration of the approved balcony screen and balcony railing, please refer to the diagram annexed hereto as "Annexure A". KEYPLAN

# 2 - BEDROOM

#### TYPE B3

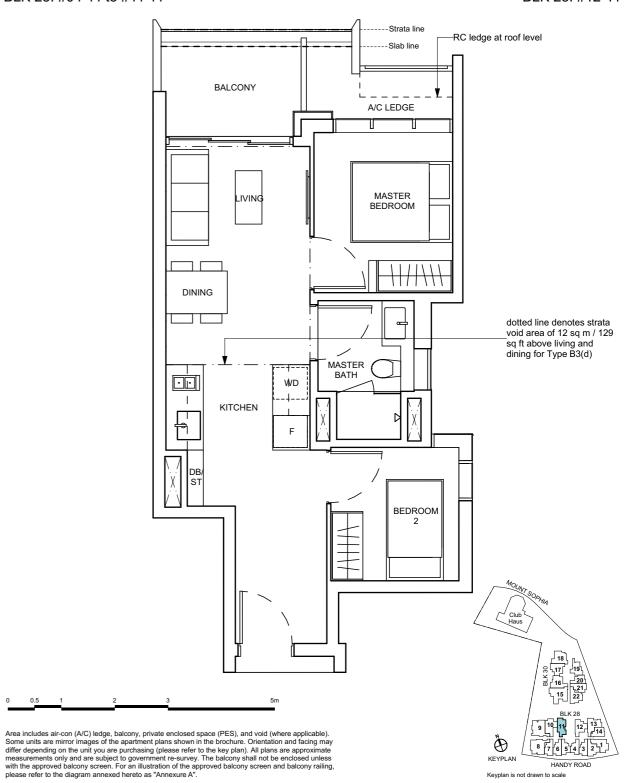
# TYPE B3(d)

57 sq m / 614 sq ft

69 sq m / 743 sq ft
Including strata void area of 12 sqm / 129 sqft above living and dining.
Approximate 5.03 m floor to ceiling height at living and dining.

BLK 28: #12-11

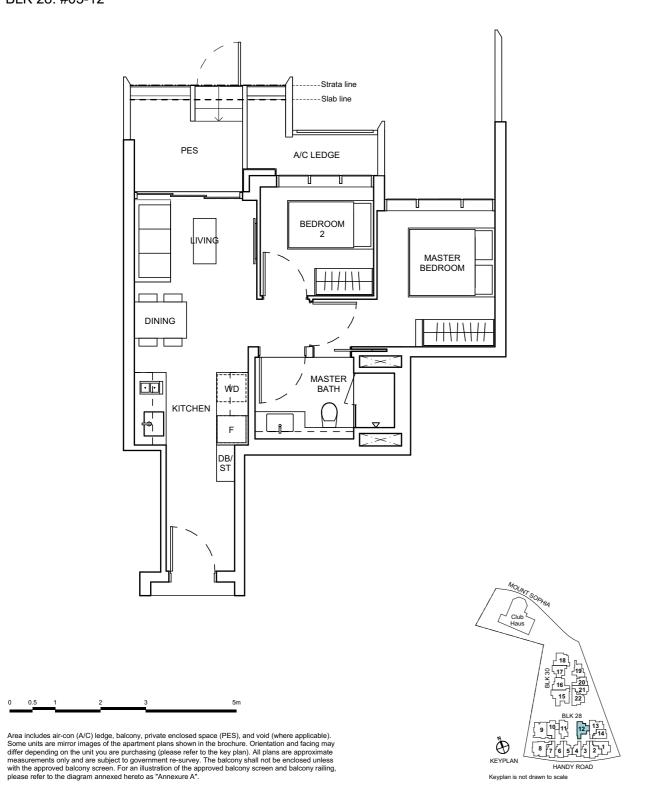
BLK 28: #04-11 to #11-11



# TYPE B4(p)

58 sq m / 624 sq ft

BLK 28: #03-12



# 2 - BEDROOM

#### TYPE B4

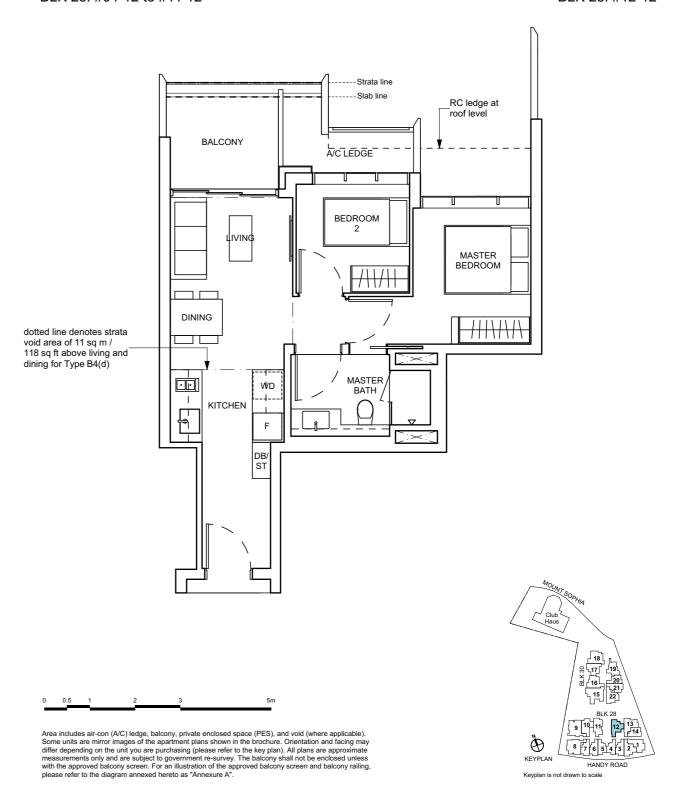
# TYPE B4(d)

58 sq m / 624 sq ft

69 sq m / 743 sq ft
Including strata void area of 11 sqm / 118 sqft above living and dining.
Approximate 5.03 m floor to ceiling height at living and dining.

BLK 28: #12-12

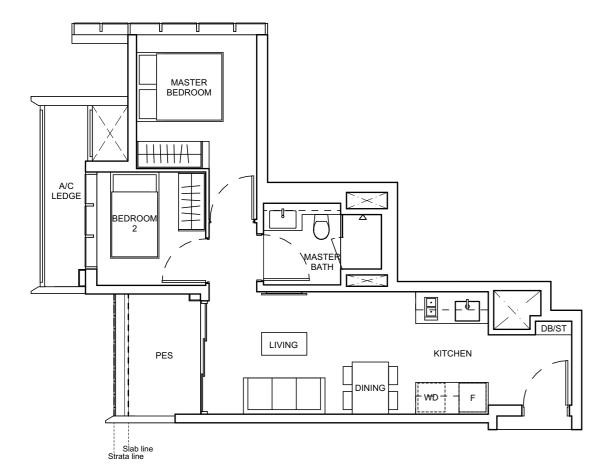
BLK 28: #04-12 to #11-12



# TYPE B5(p)

58 sq m / 624 sq ft

BLK 28: #03-01





Area includes air-con (A/C) ledge, balcony, private enclosed space (PES), and void (where applicable). Some units are mirror images of the apartment plans shown in the brochure. Orientation and facing may differ depending on the unit you are purchasing (please refer to the key plan). All plans are approximate measurements only and are subject to government re-survey. The balcony shall not be enclosed unless with the approved balcony screen. For an illustration of the approved balcony screen and balcony railing, please refer to the diagram annexed hereto as "Annexure A".



# 2 - BEDROOM

#### TYPE B5

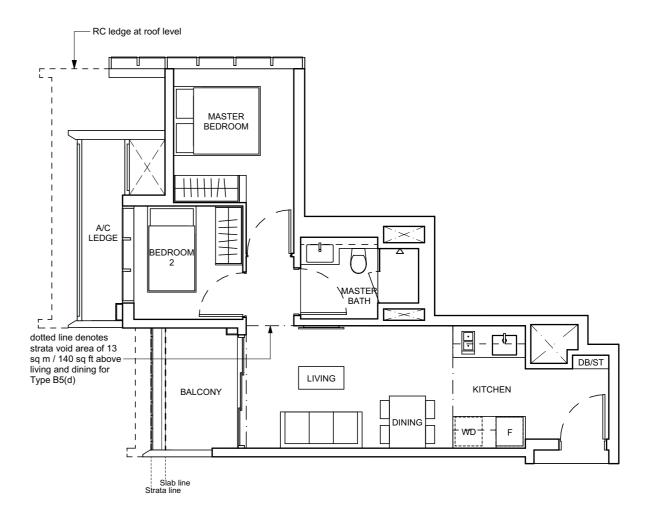
# TYPE B5(d)

58 sq m / 624 sq ft

71 sq m / 764 sq ft
Including strata void area of 13 sqm / 140 sqft above living and dining.
Approximate 5.03 m floor to ceiling height at living and dining.

BLK 28: #12-01

BLK 28: #04-01 to #11-01





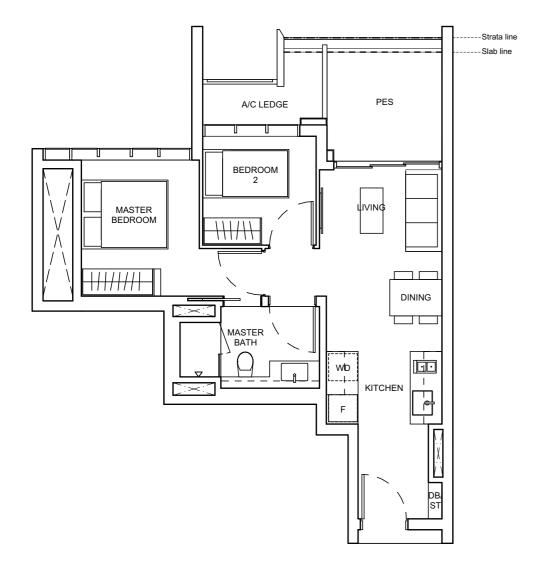
Area includes air-con (A/C) ledge, balcony, private enclosed space (PES), and void (where applicable). Some units are mirror images of the apartment plans shown in the brochure. Orientation and facing may differ depending on the unit you are purchasing (please refer to the key plan). All plans are approximate measurements only and are subject to government re-survey. The balcony shall not be enclosed unless with the approved balcony screen. For an illustration of the approved balcony screen and balcony railing, please refer to the diagram annexed hereto as "Annexure A".



# TYPE B6(p)

59 sq m / 635 sq ft

BLK 28: #03-02





KEYPLAN

# 2 - BEDROOM

#### TYPE B6

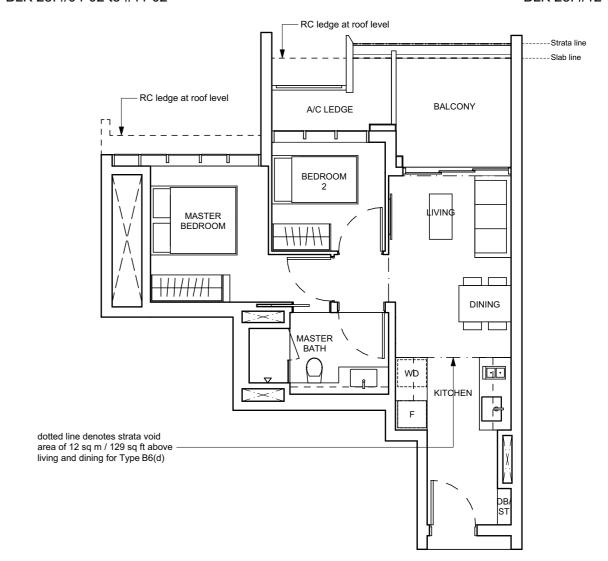
# TYPE B6(d)

59 sq m / 635 sq ft

71 sq m / 764 sq ft
Including strata void area of 12 sqm / 129 sqft above living and dining.
Approximate 5.03 m floor to ceiling height at living and dining.

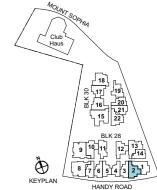
BLK 28: #12-02

BLK 28: #04-02 to #11-02





Area includes air-con (A/C) ledge, balcony, private enclosed space (PES), and void (where applicable). Some units are mirror images of the apartment plans shown in the brochure. Orientation and facing may differ depending on the unit you are purchasing (please refer to the key plan). All plans are approximate measurements only and are subject to government re-survey. The balcony shall not be enclosed unless with the approved balcony screen. For an illustration of the approved balcony screen and balcony railing, please refer to the diagram annexed hereto as "Annexure A".

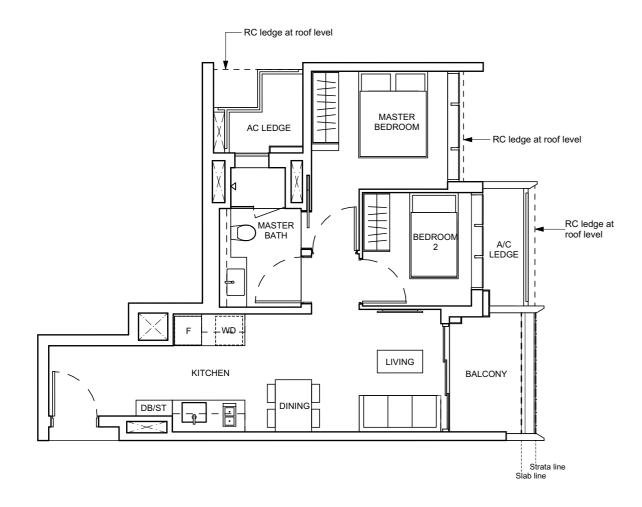


Area includes air-con (A/C) ledge, balcony, private enclosed space (PES), and void (where applicable). Some units are mirror images of the apartment plans shown in the brochure. Orientation and facing may differ depending on the unit you are purchasing (please refer to the key plan). All plans are approximate measurements only and are subject to government re-survey. The balcony shall not be enclosed unless with the approved balcony screen. For an illustration of the approved balcony screen and balcony railing, please refer to the diagram annexed hereto as "Annexure A".

#### TYPE B7

60 sq m / 646 sq ft

BLK 30: #04-22 to #09-22





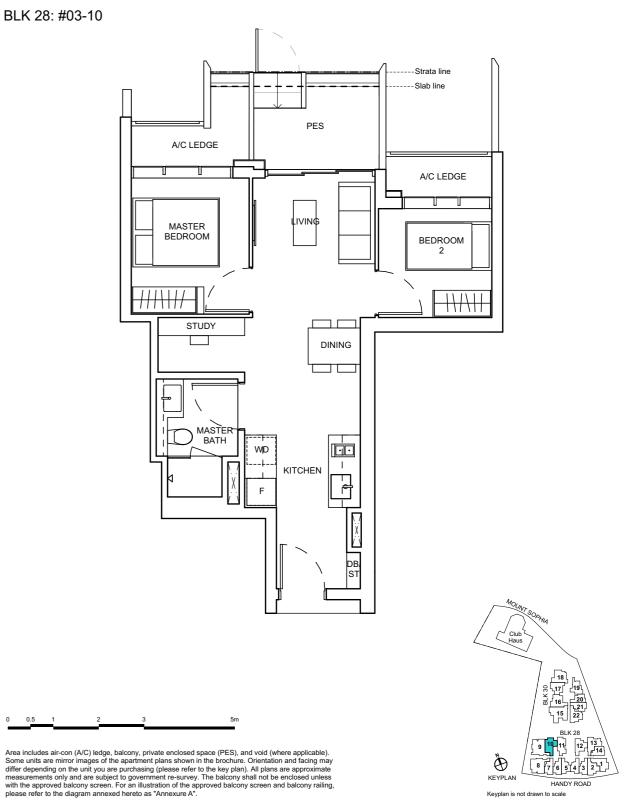
Area includes air-con (A/C) ledge, balcony, private enclosed space (PES), and void (where applicable). Some units are mirror images of the apartment plans shown in the brochure. Orientation and facing may differ depending on the unit you are purchasing (please refer to the key plan). All plans are approximate measurements only and are subject to government re-survey. The balcony shall not be enclosed unless with the approved balcony screen. For an illustration of the approved balcony screen and balcony railing, please refer to the diagram annexed hereto as "Annexure A".

# 2 - BEDROOM + STUDY

# TYPE B8S(p)

63 sq m / 678 sq ft

BLK 28: #03-10



#### TYPE B8S

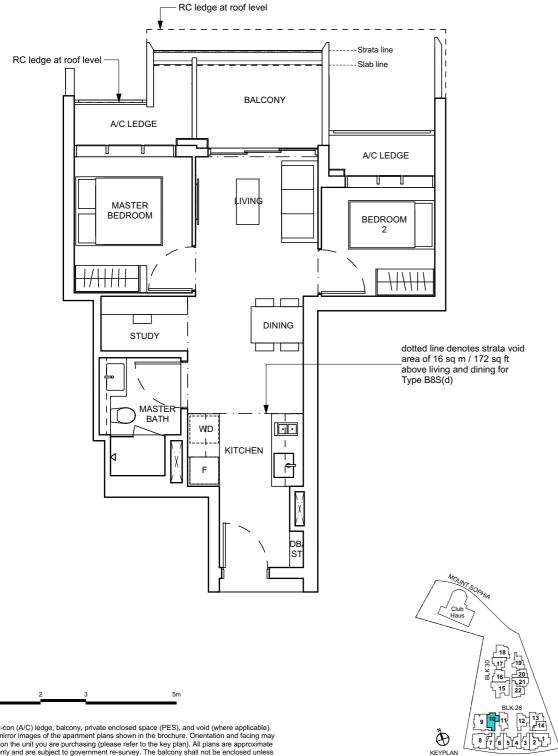
# TYPE B8S(d)

63 sq m / 678 sq ft

79 sq m / 850 sq ft
Including strata void area of 16 sqm / 172 sqft above living and dining.
Approximate 5.03 m floor to ceiling height at living and dining.

BLK 28: #04-10 to #11-10

BLK 28: #12-10



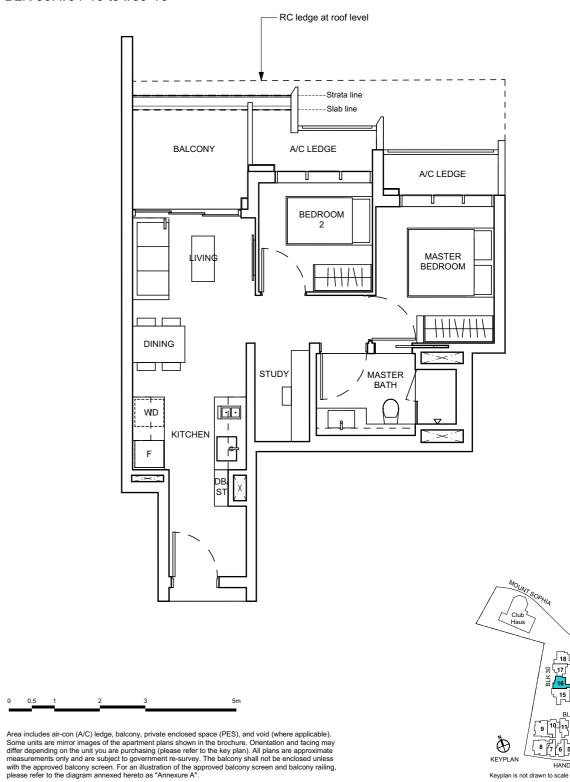
Area includes air-con (A/C) ledge, balcony, private enclosed space (PES), and void (where applicable). Some units are mirror images of the apartment plans shown in the brochure. Orientation and facing may differ depending on the unit you are purchasing (please refer to the key plan). All plans are approximate measurements only and are subject to government re-survey. The balcony shall not be enclosed unless with the approved balcony screen. For an illustration of the approved balcony screen and balcony railing, please refer to the diagram annexed hereto as "Annexure A".

#### 2 - BEDROOM + STUDY

#### TYPE B9S

64 sq m / 689 sq ft

BLK 30: #04-16 to #09-16

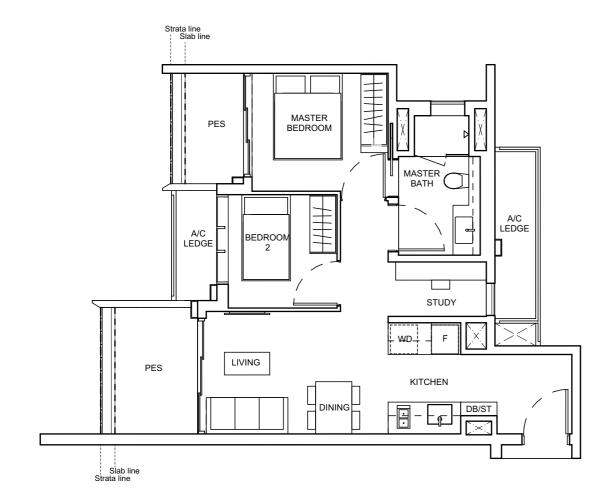


Keyplan is not drawn to scale

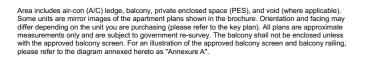
# TYPE B10S(p)

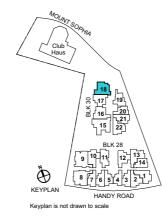
68 sq m / 732 sq ft

BLK 30: #04-18







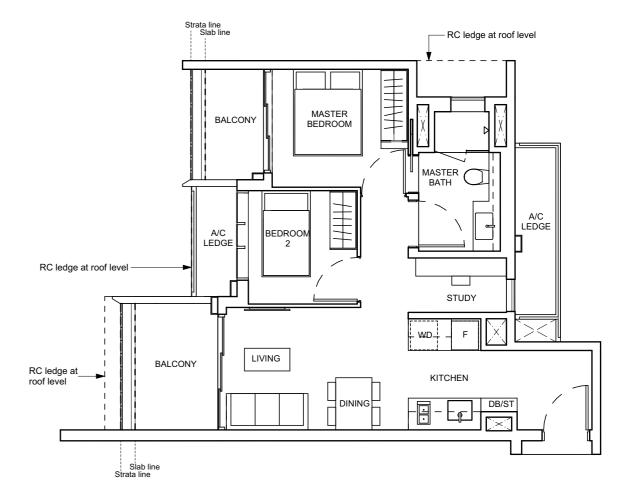


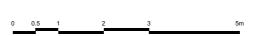
# 2 - BEDROOM + STUDY

#### TYPE B10S

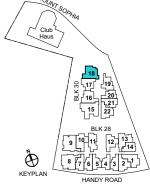
68 sq m / 732 sq ft

BLK 30: #05-18 to #09-18





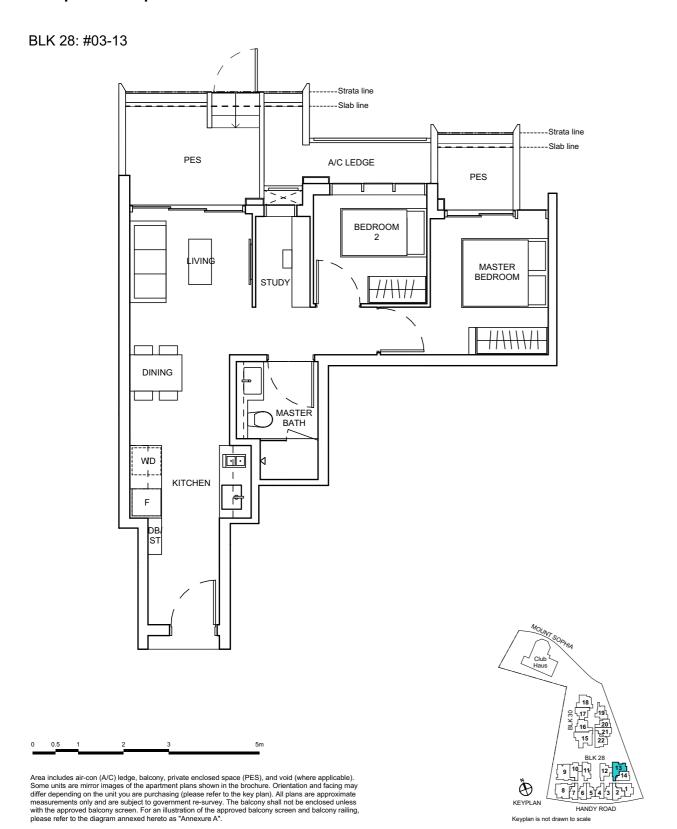
Area includes air-con (A/C) ledge, balcony, private enclosed space (PES), and void (where applicable). Some units are mirror images of the apartment plans shown in the brochure. Orientation and facing may differ depending on the unit you are purchasing (please refer to the key plan). All plans are approximate measurements only and are subject to government re-survey. The balcony shall not be enclosed unless with the approved balcony screen. For an illustration of the approved balcony screen and balcony railing, please refer to the diagram annexed hereto as "Annexure A".



Keyplan is not drawn to scale

# TYPE B11S(p)

69 sq m / 743 sq ft



# 2 - BEDROOM + STUDY

#### TYPE B11S

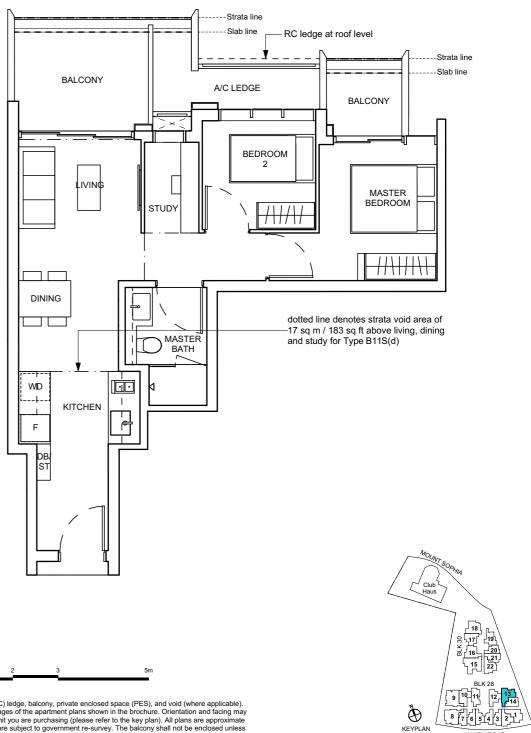
# TYPE B11S(d)

69 sq m / 743 sq ft

**86 sq m / 926 sq ft**Including strata void area of 17 sqm / 183 sqft above living, dining, and study.
Approximate 5.03 m floor to ceiling height at living, dining, and study.

BLK 28: #12-13

BLK 28: #04-13 to #11-13

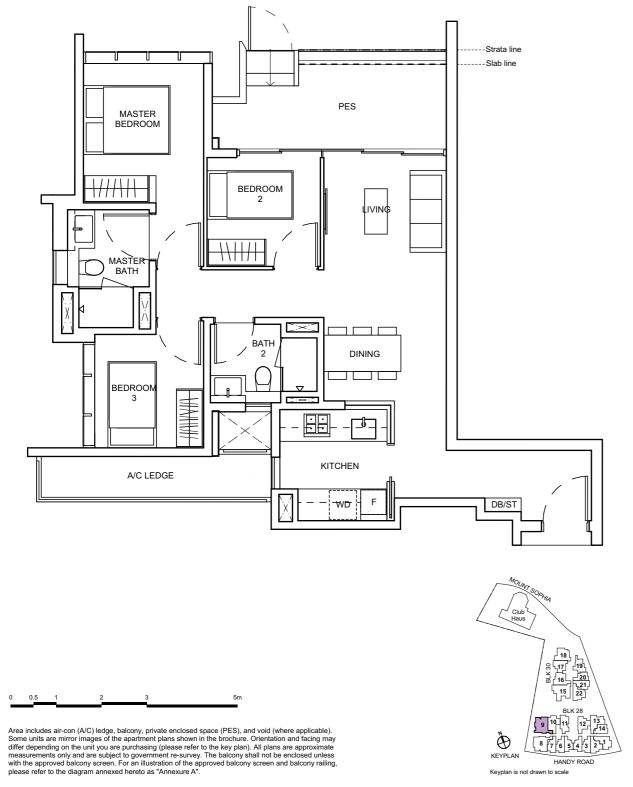


Area includes air-con (A/C) ledge, balcony, private enclosed space (PES), and void (where applicable). Some units are mirror images of the apartment plans shown in the brochure. Orientation and facing may differ depending on the unit you are purchasing (please refer to the key plan). All plans are approximate measurements only and are subject to government re-survey. The balcony shall not be enclosed unless with the approved balcony screen. For an illustration of the approved balcony screen and balcony railing, please refer to the diagram annexed hereto as "Annexure A".

# TYPE C1(p)

88 sq m / 947 sq ft

BLK 28: #03-09



# 3 - BEDROOM

#### TYPE C1

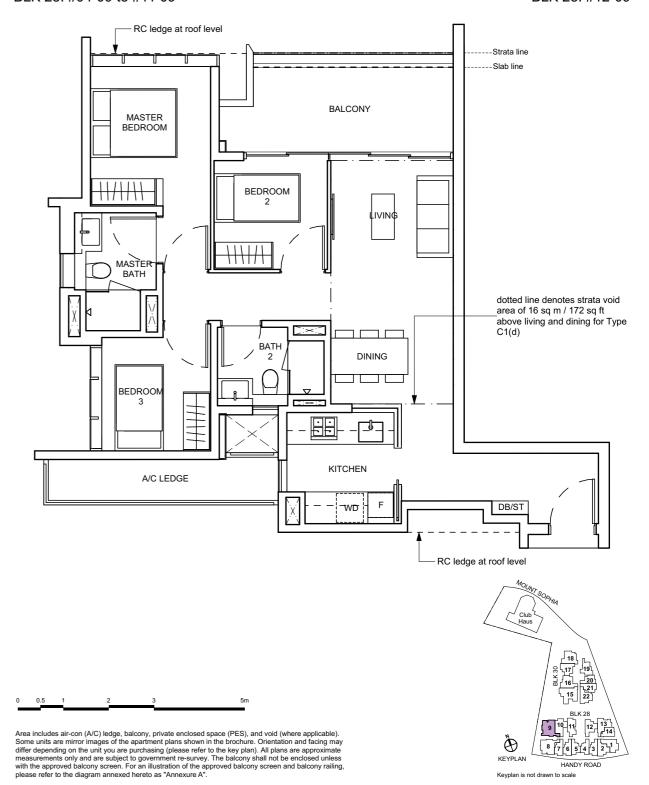
# TYPE C1(d)

88 sq m / 947 sq ft

104 sq m / 1119 sq ft
Including strata void area of 16 sqm / 172 sqft above living and dining.
Approximate 5.03 m floor to ceiling height at living and dining.

BLK 28: #12-09

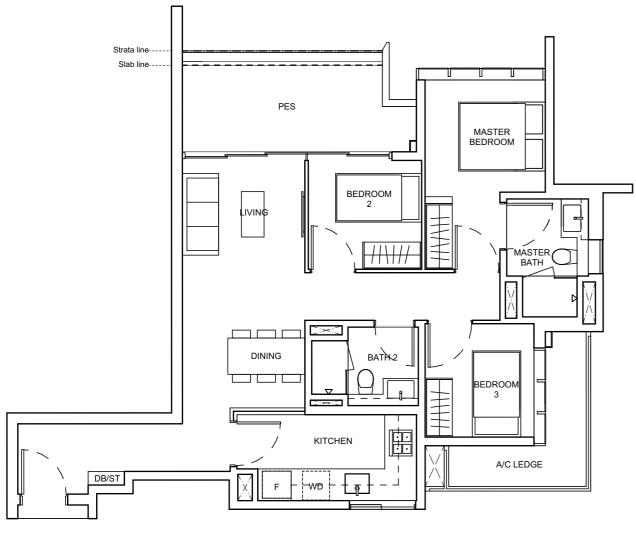
BLK 28: #04-09 to #11-09

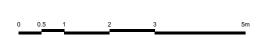


# TYPE C2(p)

90 sq m / 969 sq ft

BLK 28: #03-08





Area includes air-con (A/C) ledge, balcony, private enclosed space (PES), and void (where applicable). Some units are mirror images of the apartment plans shown in the brochure. Orientation and facing may differ depending on the unit you are purchasing (please refer to the key plan). All plans are approximate measurements only and are subject to government re-survey. The balcony shall not be enclosed unless with the approved balcony screen. For an illustration of the approved balcony screen and balcony railing, please refer to the diagram annexed hereto as "Annexure A".



# 3 - BEDROOM

#### TYPE C2

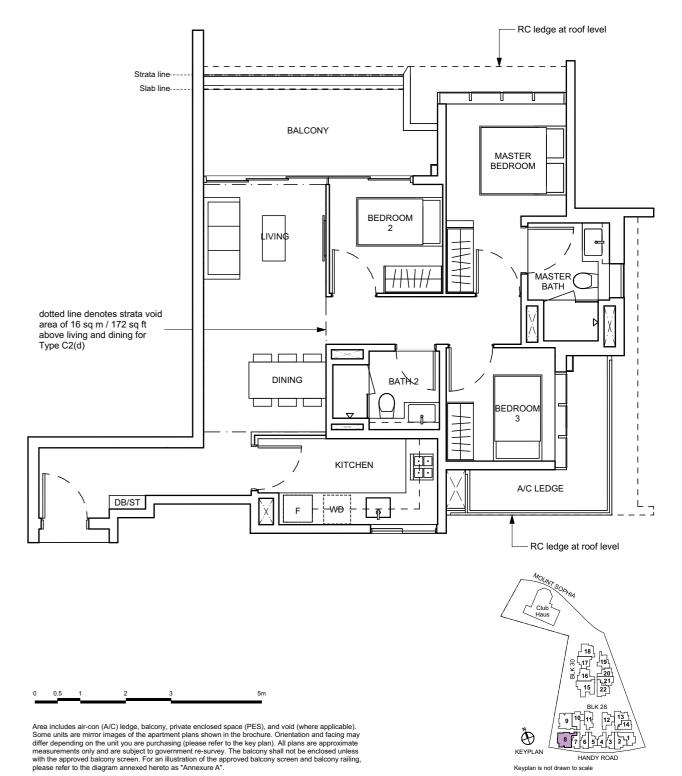
# TYPE C2(d)

 $\begin{tabular}{ll} 106 \ sq \ m \ / \ 1141 \ sq \ ft \\ Including strata void area of 16 \ sqm \ / \ 172 \ sqft \ above living and dining. \\ \end{tabular}$ Approximate 5.03 m floor to ceiling height at living and dining.

BLK 28: #12-08

90 sq m / 969 sq ft

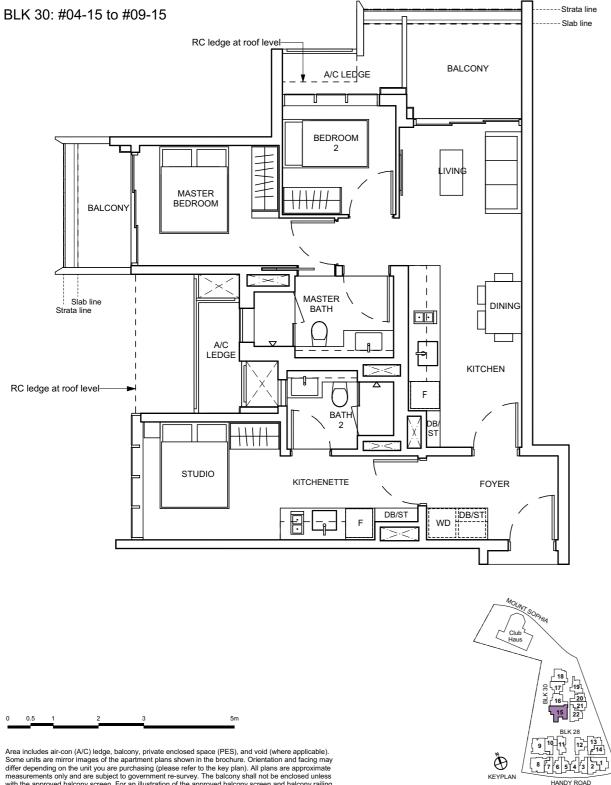
BLK 28: #04-08 to #11-08



# 3 - BEDROOM DUAL KEY

#### TYPE C3DK

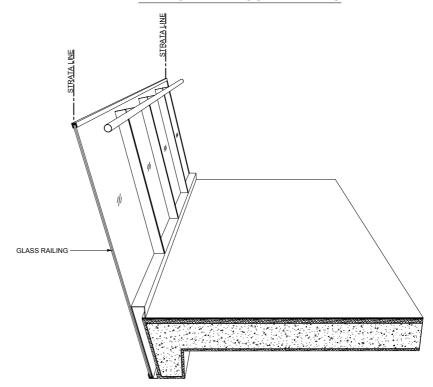
91 sq m / 980 sq ft



Area includes air-con (A/C) ledge, balcony, private enclosed space (PES), and void (where applicable). Some units are mirror images of the apartment plans shown in the brochure. Orientation and facing may differ depending on the unit you are purchasing (please refer to the key plan). All plans are approximate measurements only and are subject to government re-survey. The balcony shall not be enclosed unless with the approved balcony screen. For an illustration of the approved balcony screen and balcony railing, please refer to the diagram annexed hereto as "Annexure A".

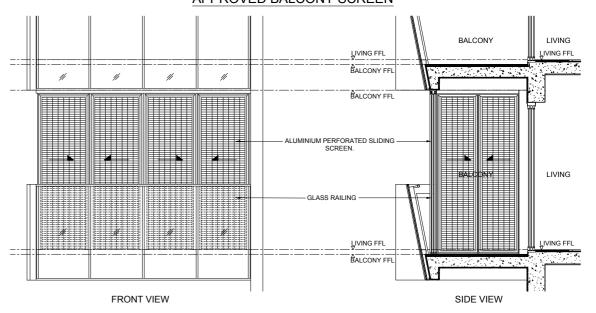
# ANNEXURE A

#### APPROVED BALCONY RAILING



TYPICAL SECTIONAL PERSPECTIVE

#### APPROVED BALCONY SCREEN



The balcony shall not be enclosed unless with the approved balcony screen as shown above. The cost of the screen and installation shall be borne by the purchaser.

#### SPECIFICATIONS

#### 1. FOUNDATION

Reinforced concrete bored pile and or shallow rafts/footings for all residential blocks.

#### 2. SUPERSTRUCTURE

Precast and/or cast in-situ reinforced concrete and/or structural steel for all residential blocks.

#### 3. WALLS

- a. External walls (for all residential blocks): Precast reinforced concrete wall and/or reinforced concrete wall and/or curtain wall system.
- b. Internal walls (for all residential blocks): Cast in-situ reinforced concrete wall and/or lightweight concrete wall panel/blocks and/or precast reinforced concrete wall and/or drywall partition system.

#### 4. ROOF

a. Flat roof (for all residential blocks): Reinforced concrete flat roof with insulation and appropriate waterproofing system.

#### 5. CEILING

- a. Refer to the Apartment Ceiling Height Schedule
- b. Living/Dining/Kitchen/Kitchenette/ Study/Bedrooms/Studio/Foyer/ Bathrooms: Concrete slab with skim coat and emulsion paint and/ or plaster board with emulsion paint and/or moisture resistance board with emulsion paint and/or bulkheads with emulsion paint at designated areas (where
- c. Balcony/Private Enclosed Space (PES): Concrete slab with skim coat and emulsion paint and/or cement board with emulsion paint and/or aluminium cladding.

#### 6. FINISHES

#### a. Wall (Apartment Units)

- i. Living/Dining/Bedrooms/Study/ Studio/Foyer/Balcony/Private Enclosed Space (PES): Paint finish
- ii. Kitchen/Kitchenette: Paint finish and/or tiles
- iii. Bathrooms: Marble and/or Quartz

#### b. Wall (Common Area - Internal)

Lift Lobbies (for all residential blocks): Laminate finish on appropriate backing material and/or tiles and/or paint finish (where applicable)

ii. Common Corridors/Staircase Storey Shelter (for all residential blocks). Paint finish

#### c. Wall (Common Areas - External)

i. All External Walls (for all residential blocks): Tiles and/ or cement sand plaster and/ or skim coat with spray texture coating and/or emulsion paint finish

#### Notes:

- All wall finishes are provided up to false ceiling level and on exposed areas only.
- No marbles and/or tiles behind all cabinets, kitchen cabinets, washing machine cum dryer, fridge, vanity/mirror cabinets or above false ceiling.
- Wall surface above false ceiling level will be left in its original bare condition.

#### d. Floor (Apartment Units)

- i. Living/Dining/Kitchen/Study/ Foyer: Marble and/or Engineered wood
- ii. Bedroom/Studio/Kitchenette:
- iii. Bathrooms: Marble
- iv. Balcony/Private Enclosed Space

#### e. Floor (Common Areas)

- i. Lift Lobbies at Residential Blocks (1st & 2nd Storey): Marble and/
- ii. Lift Lobbies at Residential Blocks (Typical Storey)/Common Corridor: Tiles
- iii. Staircase Storey Shelter: Cement and sand screed

#### Notes:

- All floor finishes are to exposed surface area only.

#### 7. WINDOWS

Aluminium-framed windows with tinted and/or clear and/or frosted and/or laminated glass.

Minimum thickness of glass: 6mm.

#### 8. DOORS

- a. Unit Main Entrance to Common Corridor: Approved fire-rated timber door.
- b. Bedrooms/Bathrooms/Kitchenette [for Type C3DK1/Fover: Timber swing and/or sliding door.

- c. Kitchen [for Type C1(p), C1, C1(d), C2(p), C2, C2(d)]: Timber framed glass swing and/or sliding door.
- d. Balcony/Private Enclosed Space (PES): Aluminium framed sliding glass door and/or metal gate.

#### Notes:

- Good quality locksets and ironmongery to be provided to all
- All glass doors to be of tinted and/ or clear glass (where applicable).
- Minimum thickness of glass: 6mm.

#### SANITARY WARES, FITTINGS AND ACCESSORIES

- 1 shower cubicle and 1 concealed shower mixer set with overhead rain shower
- 1 vanity cabinet complete with 1 basin and 1 mixer
- · 1 wall-mounted water closet
- · 1 mirror cabinet
- · 1 paper roll holder
- 1 robe hook

#### b. Common Bath

- 1 shower cubicle and 1 concealed shower mixer set
- · 1 vanity cabinet complete with 1 basin and 1 mixer
- · 1 wall-mounted water closet
- 1 mirror cabinet
- 1 paper roll holder
- 1 robe hook
- c. Kitchen [all except Type C3DK] 1 bib tap for washing machine
- d. Foyer [for Type C3DK only] 1 bib tap for washing machine
- e. Private Enclosed Space (PES) 1 bib tap where applicable

#### 10. ELECTRICAL INSTALLATION

- a. All electrical wirings are concealed where possible except for electrical wirings in conduits/trunkings exposed above false ceiling and exposed within distribution board
- b. Refer to Electrical Schedule.

#### 11. TV/CABLE SERVICES/TELEPHONE **POINTS**

Refer to Electrical schedule

#### 12. LIGHTNING PROTECTION

Lightning Protection System shall be provided in accordance with prevailing edition of Singapore Standard SS 555.

#### SPECIFICATIONS \

#### 13. PAINTING

- a. External Walls (for all residential blocks): Spray textured coating paint and/or other approved exterior paint to exposed area only.
- b. Internal Walls (for all residential blocks): Emulsion paint.

#### 14. WATERPROOFING

Waterproofing shall be provided to floor slabs of all Bathrooms and Kitchen for Type C1, C1(d), C1(p), C2, C2(d), C2(p), Swimming Pool, Reinforced Concrete Flat Roof and Roof Garden, where applicable

#### 15. DRIVEWAY AND CAR PARK

- a. Arrival on Handy: Stone and/or tiles and/or concrete pavers.
- b. Surface Driveways/Ramps/Car park: Reinforced concrete floor with epoxy coating and/or hardener

#### 16. LANDSCAPE/RECREATIONAL **FACILITIES AND ELEMENTS**

#### Arrival

- Arrival on Handy
- 2. Club Haus Arriva
- Social
- 3. BBQ Pavilion 4. Club Haus
- Garden Swing
- Lawn 7. Amphitheatre

#### Nature

- 8. Nutmeg Terrace
- Coffee Avenue
- 10. Clove Alcove 11. Areca Alcove
- 12. Garden Link

#### Leisure

- 13. Lap Pool\*
- 14. Pool Deck
- 15. In-Pool Chaise 16. Spa Retreat
- 17. Vivarium Deck
- 18. Kids Pool
- 19. Kids Playground
- 20. Outdoor Rain Shower

#### Sky Garden

- 21. Yoga Lawn 22. Sky Fitness
- 23. Rooftop Lounge
- 24. Clove Deck
- 25. Nutmeg Garden 26. Garden Seats

#### Club Haus

- 27. Premier Residential Services
- 28. Management Office 29. Heritage Alley
- 30. Freeform Studio
- 31. Power Studio
- 32. Gym Studio 33. Club Lounge
- 34. Club Visual
- 35. Club Gourmet 36. Club Suite
- 37. Pantry
- 38. Attic

- Ancillary
- A. Side Gate
- B. Guardhouse\*\* C. Bin Centre\*\*
- D. Substation\*\* E. Genset\*\*\*
- F. Fire Engine Access
- Lap Pool Dimensions: 25m x 7m
- . Below podium
- \*\*\* Above Blk 30

17. ADDITIONAL ITEMS

- a. Kitchen Cabinets Built-in kitchen cabinets with quartz worktop complete with 1 sink and 1 mixer.
- b. Kitchen Appliances
- 1 Cooker hood and induction hob
- 1 Built-in oven (for all units except Type C3DK Kitchenette)
- 1 Built-in oven cum steamer (for Type C3DK Kitchenette)
- · 1 Built-in integrated fridge · 1 Washing machine cum dryer
- c. Bedroom Wardrobes Built-in wardrobes with laminate and/or melamine finish for all Bedrooms.
- d. Designer Display Built-in display shelf with laminate and/or melamine finish between Living and Master Bedroom for Type A1, A2a, A2b, A2b(d), ^A3(p), ^A3, ^A3(d), A4Sb(p), A4Sc(p), A4Sd(p), A4Sa, A4Sb, A4Sc, A4Sd, A4Sb(d), A4Sc(d) and A4Sd(d), where applicable
- e. Air-conditioning Wall mounted split-unit air-conditioning system to Living, Dining, Bedrooms, Study, Studio,
- where applicable. f. Mechanical Ventilation System Mechanical ventilation system shall be provided for all Bathrooms

without natural ventilation, where

- applicable
- g. Water Heater Hot water supply from electric water heater to all Kitchen and Bathrooms.
- h. Security System
- Security card access control system will be provided at 1st, 2nd and 3rd Storey Lift Lobbies for all residential blocks and side gates.
- i. Home Fire Alarm Device 1 Home Fire Alarm Device (HFAD) will be provided for all apartment units.
- i. Waste Disposal System Pneumatic waste conveyance system provided at common area at every residential lift lobby level.
- k. Smart Home System 1x Smart Home Gateway with built-in IP camera, 1 x smart voice assistant, 1 x digital lockset, 1x main door smart doorbell.

- 1 x lighting control for entrance foyer, and 2 air-conditioner controls will be provided for all apartment units.
- Gondola System Gondola supports/brackets/ platforms/tracks will either be floor, wall or soffit mounted (top/side/below ) on RC flat roof/ external wall/RC ledge/trellis/ canopy of residential blocks.
- m.Wireless Internet
- Wireless internet connection provision at designated communal area, subject to subscription of service by the Management Corporation (when formed) with the relevant internet service provider.
- n. IT Feature
- All apartments equipped with wiring for internet ready connection, subject to subscription of service by the purchaser with the relevant internet service provider.
- o. Premier Residential Services Premier residential services shall be located at Club Haus.

# SPECIFICATIONS

#### **Apartment Ceiling Height Schedule**

Approximate Ceiling Height (m)									
	Typical Storey	12th Storey							
Living and Dining [all except Type A2b(d)]	2.83	5.03							
Living [for Type A2b(d) only]	-	5.03							
Dining [for Type A2b(d) only]	-	2.9							
Bedrooms	2.83	2.9							
Studio	2.83	-							
Study [all except Type B11S(d)]	2.83	2.9							
Study [for Type B11S(d) only]	-	5.03							
Kitchen [Type A1, A2a, A2b, A2b(d), ^A3(p), ^A3, ^A3(d), A4Sb(p), A4Sc(p), A4Sd(p), A4Sa, A4Sb, A4Sc, A4Sd, A4Sb(d), A4Sc(d), A4Sd(d), B1, B2(p), B2, B3(p), B3, B3(d), B4(p), B4, B4(d), B5(p), B5, B5(d), B6(p), B6, B6(d), B7]	2.7, 2.83	2.9							
Kitchen [Type B8S(p), B8S, B8S(d), B9S, B10S(p), B10S, B11S(p), B11S, B11S(d), C3DK] & Kitchenette [Type C3DK only]	2.45, 2.83	2.9							
Kitchen [Type C1(p), C1, C1(d), C2(p), C2, C2(d)]	2.7	2.9							
Bathrooms	2.4	2.4							
Foyer	2.7	-							
Balcony, Private Enclosed Space (PES)	2.7, 2.9	5.0							

#### Notes

- Ceiling height floor finish level to underside of slab/ceiling where applicable.
- Bulkhead of 2.45m where applicable.

# SPECIFICATIONS

#### **Electrical Schedule**

		Unit Type											
Electrical Provisions	A1	A2a	A2b/ A2b(d)	^A3(p)/ A3/ A3(d)	A4Sb(p)/ A4Sc(p)/ A4Sd(p)/ A4Sa/ A4Sb/ A4Sc/ A4Sd/ A4Sb(d)/ A4Sc(d)/ A4Sd(d)	B1	B2/ B2(p)	B3(p)/ B3/ B3(d)	B4(p)/ B4/ B4(d)	B5(p)/ B5/ B5(d)			
Lighting Point	8	7	8	8	8 9		9	9	9	9			
13A Power Point	14	13	14	14	16	17	17	17	17	17			
TV Point	2	2	2	2	2		3	3	3	3			
Telephone/Data Point	4	4	4	4	4	5	5	5	5	5			
Cooker Hood & Hob Point	1	1	1	1	1	1	1	1	1	1			
Oven Point	1	1	1	1	1	1	1	1	1	1			
Oven cum Steamer Point	-	-	-	-	-	-	-	-	-	-			
Washing Machine cum Dryer Point	1	1	1	1	1	1	1	1	1	1			
Refrigerator Point	1	1	1	1	1	1	1	1	1	1			
Water Heater Point	1	1	1	1	1	1	1	1	1	1			
Bell Point	1	1	1	1	1	1	1	1	1	1			


	Unit Type										
Electrical Provisions	B6(p)/ B6/ B6(d)	В7	B8S(p)/ B8S/ B8S(d)	B9S	B10S(p)/ B10S	B11S(p)/ B11S/ B11S(d)	C1(p)/ C1/C1(d)	C2(p)/ C2/C2(d)	C3DK		
Lighting Point	9	9	10	10	11	11	12	13	14		
13A Power Point	17	17	19	19	20	20	20	20	26		
TV Point	3	3	3	3	3	3	4	4	4		
Telephone/Data Point	5	5	5	5	5	5	6	6	7		
Cooker Hood & Hob Point	1	1	1	1	1	1	1	1	2		
Oven Point	1	1	1	1	1	1	1	1	1		
Oven cum Steamer Point	-	-	-	-	-	-	-	-	1		
Washing Machine cum Dryer Point	1	1	1	1	1	1	1	1	1		
Refrigerator Point	1	1	1	1	1	1	1	1	2		
Water Heater Point	1	1	1	1	1	1	2	2	2		
Bell Point	1	1	1	1	1	1	1	1	1		

#### Notes:

- Isolators shall be provided according to the no. of condensing units for each apartment
- Isolator/ connection unit shall be provided according to the no. of heaters for each apartment
- Twin power points will be counted as 2 number of 13A power points

#### ^General Notes:

A3(p) <A3a(p) / A3b(p)>, A3 <A3a / A3b>, A3(d) <A3a(d) / A3b(d)>:
 Denotes where terminology is as per approved BP NO. A1252-00543-2018-BP01 dated 26.04.2019 but differs from brochure plan.



• Vendor (Developer): CDL Regulus Pte Ltd (UEN No. 201732065G) [Subsidiary of City Developments Ltd (UEN No. 196300316Z)] • Tenure of Land: 99 years commencing from 7 May 2018 • Lot No.: Lot(s) 00782C TS19 at Mount Sophia / Handy Road • Developer Licence No.: C1298 • Expected Date of Vacant Possession: 31 July 2023 • Expected Date of Legal Completion: 31 July 2026

Reasonable care has been taken in the preparation of this brochure, but the developer does not warrant the accuracy of the information in this brochure. To the extent permissible by law, the statements, information and depictions in this brochure may not be relied upon as statements or representations of fact, offers or warranties (whether expressly or impliedly) by the developer or the developer's agents and they are not intended to form any part of the contract for the sale of the housing units. In particular, visual representations such as pictures and drawings are artists' impressions only, and are not representations of fact. The brand, colour and model of all materials, fittings, equipment, finishes, installations and appliances supplied shall be provided subject to the developer's architect's selection, market availability and the sole discretion of the developer. All information contained in this brochure are current at the time of printing, and are subject to such changes as are required by the relevant authorities or the developer. The floor areas stated in the brochure are approximate measurements and subject to final survey.

Please note that the use of these services and facilities are chargeable as they are provided by third party service providers ("Service Providers"). While our Residential Host will assist in making arrangements, all costs incurred will be borne by residents. Provision of these services and facilities may be modified according to availability and at the discretion of the Service Providers. The Service Providers also reserve the right to terminate the services and facilities without prior notice. Other terms and conditions apply. Visual representations are not representations of the actual provision.

The make, model, brand, design and technology of the Wireless SMART Home System to be supplied and installed in the actual unit is not fixed and are subject to changes. Terms and conditions apply. Buyers shall liaise with the smart home vendor instead of the developer to make all arrangements for the set-up, configuration, subscription and use of the Wireless SMART Home System, and for any queries, maintenance and/or upgrade issues with the Wireless SMART Home System at buyers' own costs. Additional items/devices may be purchased from the smart home vendor directly and installed at buyers' own costs after the handover of the unit.

This brochure is printed on eco-friendly paper, June 2019.

