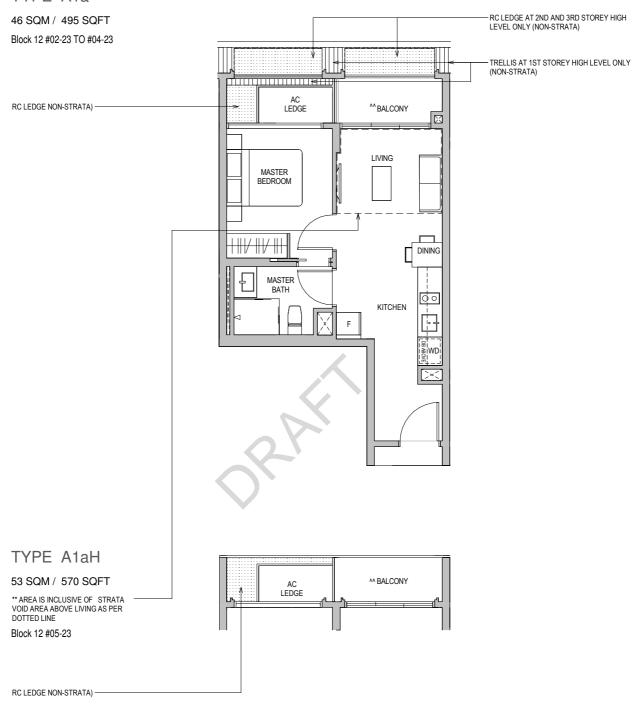

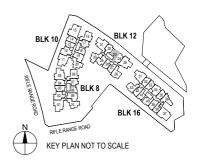


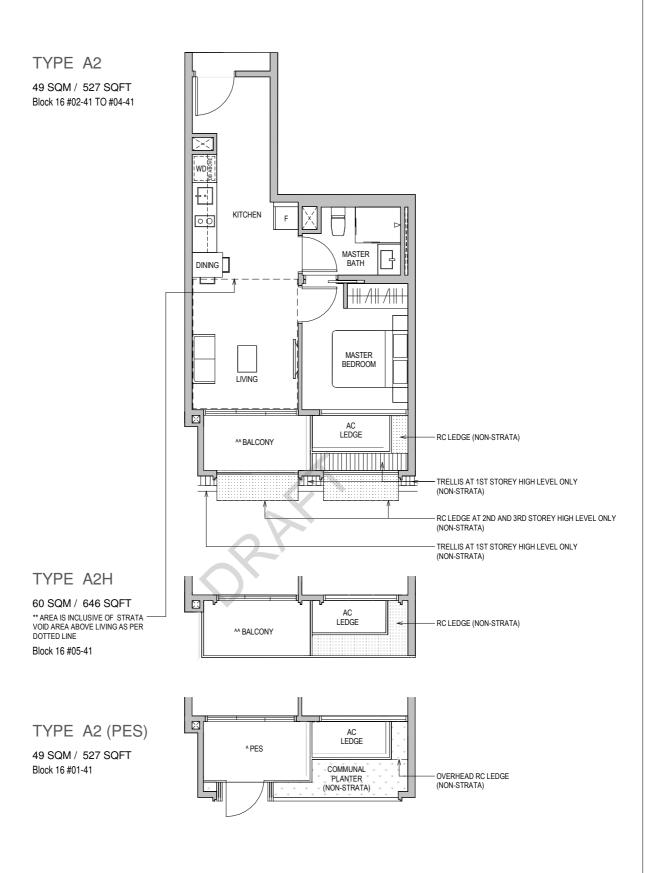
TYPE A1a






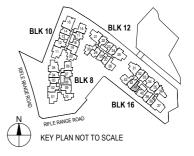
A The balcony shall not be enclosed. Only approved balcony screens are to be used. For an illustration of the approved balcony screen, please refer to the diagram annexed hereto as "Annexure 1".

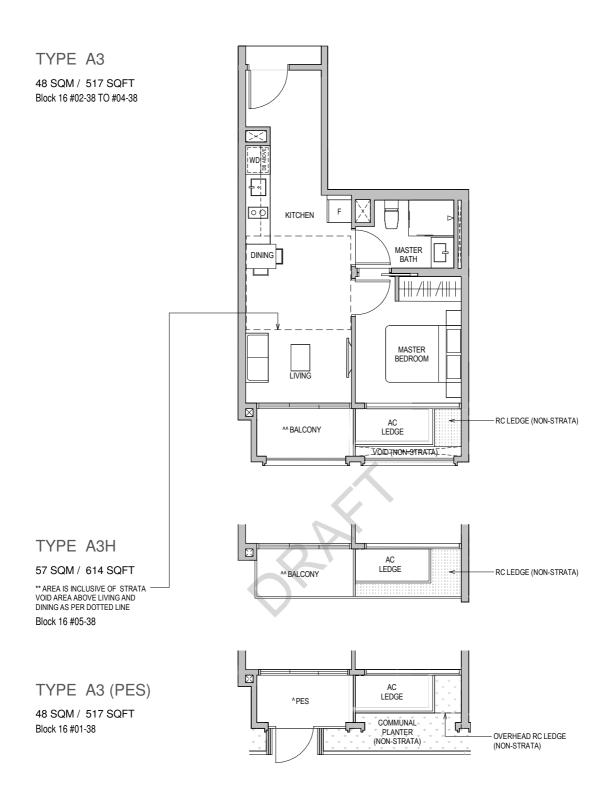







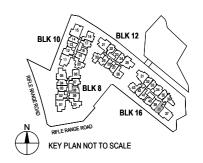
^{^^} The balcony shall not be enclosed. Only approved balcony screens are to be used. For an illustration of the approved balcony screen, please refer to the diagram annexed hereto as "Annexure 1".

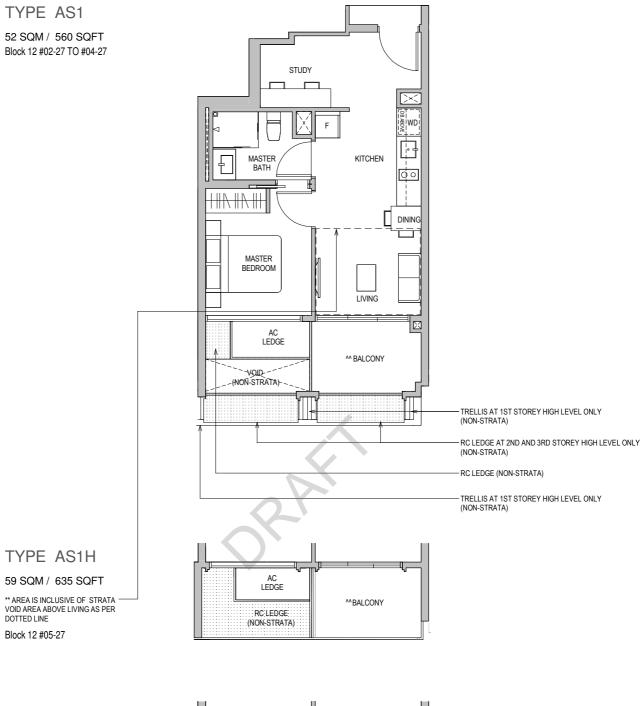


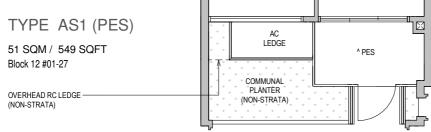




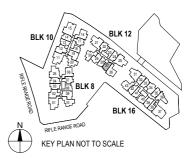
^{^^} The balcony shall not be enclosed. Only approved balcony screens are to be used. For an illustration of the approved balcony screen, please refer to the diagram annexed hereto as "Annexure 1".

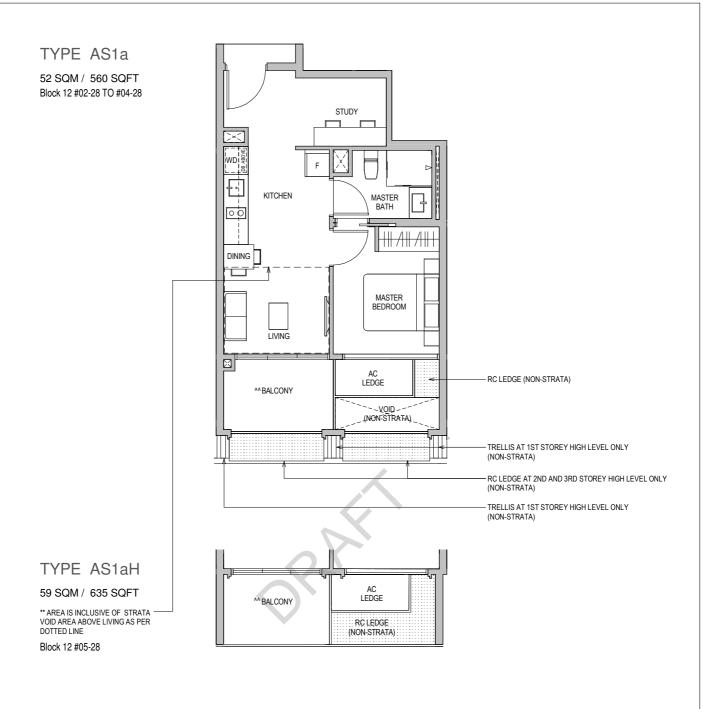






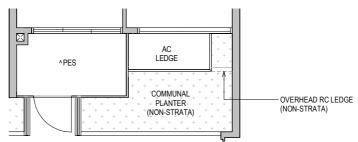
- ^ The PES shall not be enclosed.
- ^^ The balcony shall not be enclosed. Only approved balcony screens are to be used. For an illustration of the approved balcony screen, please refer to the diagram annexed hereto as "Annexure 1".



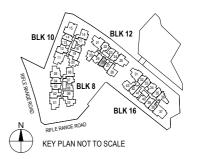


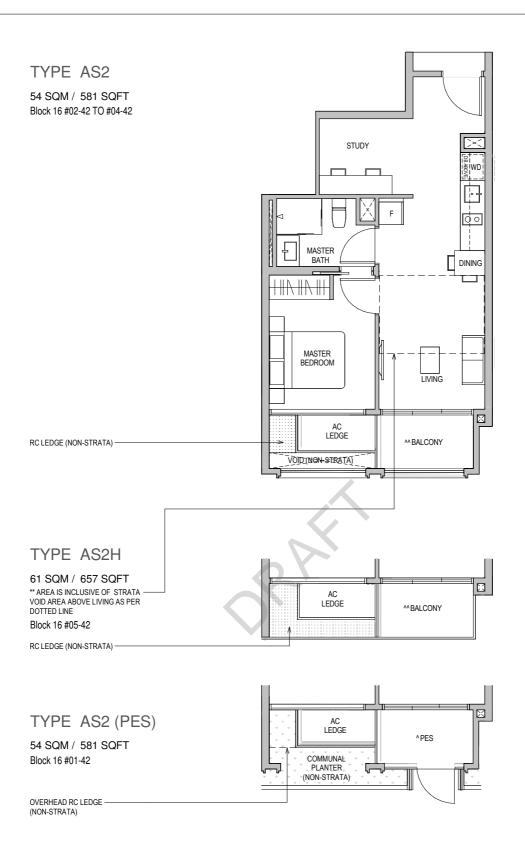



51 SQM / 549 SQFT Block 12 #01-28



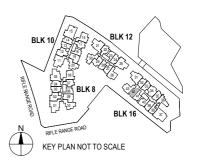
- ^ The PES shall not be enclosed.
- ^^ The balcony shall not be enclosed. Only approved balcony screens are to be used. For an illustration of the approved balcony screen, please refer to the diagram annexed hereto as "Annexure 1".





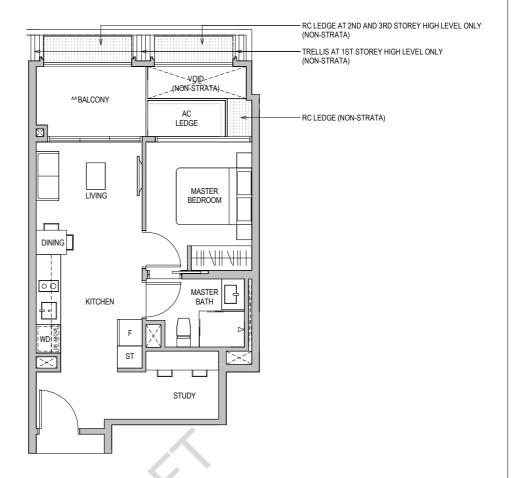


^{^^} The balcony shall not be enclosed. Only approved balcony screens are to be used. For an illustration of the approved balcony screen, please refer to the diagram annexed hereto as "Annexure 1".



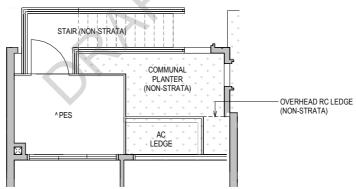
TYPE AS3

53 SQM / 570 SQFT Block 08 #02-03 TO #04-03* Block 08 #02-04 TO #04-04 Block 10 #02-13 TO #04-13* Block 10 #02-14 TO #04-14 Block 12 #02-24 TO #04-24 * MIRROR IMAGE



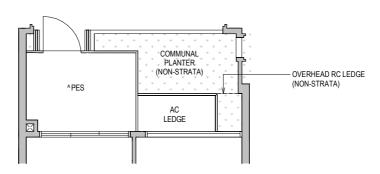
TYPE AS3 (PES)

53 SQM / 570 SQFT Block 12 #01-24



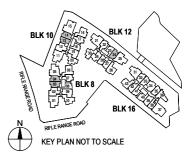
TYPE AS3 (PES)

53 SQM / 570 SQFT Block 08 #01-03* Block 08 #01-04 Block 10 #01-13* Block 10 #01-14 *MIRROR IMAGE

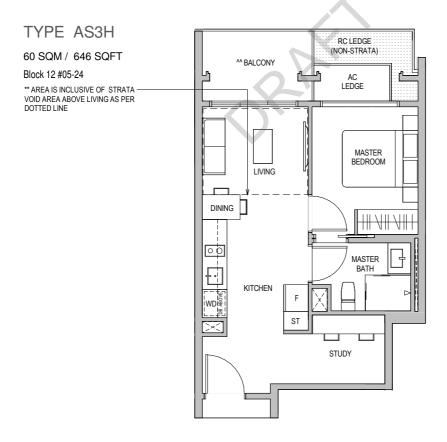


ST Storage Cabinet

- ^ The PES shall not be enclosed.
- ^^ The balcony shall not be enclosed. Only approved balcony screens are to be used. For an illustration of the approved balcony screen, please refer to the diagram annexed hereto as "Annexure 1".

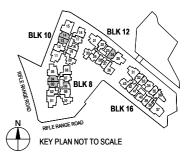






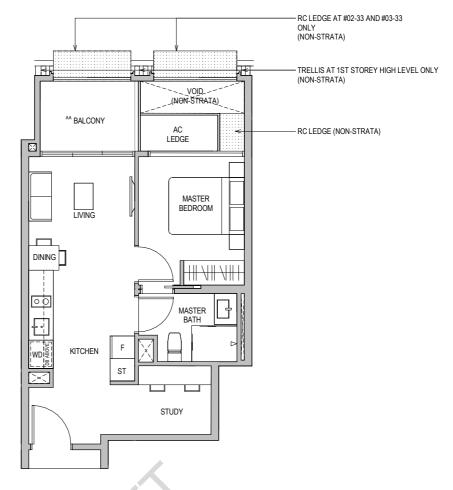
ST Storage Cabinet

- ^ The PES shall not be enclosed.
- ^^ The balcony shall not be enclosed. Only approved balcony screens are to be used. For an illustration of the approved balcony screen, please refer to the diagram annexed hereto as "Annexure 1".



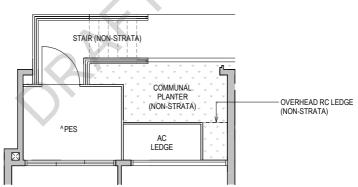
TYPE AS3a

52 SQM / 560 SQFT Block 16 #02-32 TO #04-32* Block 16 #02-33 TO #04-33 Block 16 #02-35 TO #04-35 * MIRROR IMAGE



TYPE AS3a (PES)

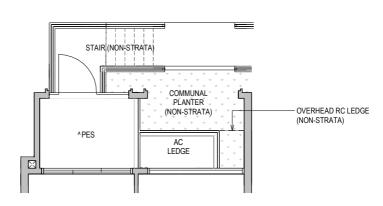
52 SQM / 560 SQFT Block 16 #01-33



TYPE AS3a (PES)

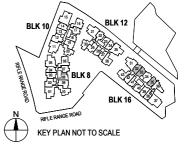
52 SQM / 560 SQFT Block 16 #01-35 Block 16 #01-32*

* MIRROR IMAGE



ST Storage Cabinet

- $^{\wedge}\,$ The PES shall not be enclosed.
- ^^ The balcony shall not be enclosed. Only approved balcony screens are to be used. For an illustration of the approved balcony screen, please refer to the diagram annexed hereto as "Annexure 1".

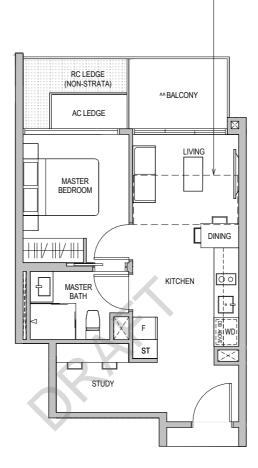


TYPE AS3a H1

57 SQM / 614 SQFT

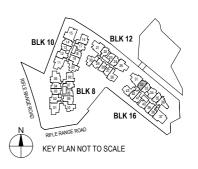
** AREA IS INCLUSIVE OF STRATA VOID AREA ABOVE LIVING AS PER DOTTED LINE

Block 16 #05-32



ST Storage Cabinet

- ^ The PES shall not be enclosed.
- A The balcony shall not be enclosed. Only approved balcony screens are to be used. For an illustration of the approved balcony screen, please refer to the diagram annexed hereto as "Annexure 1".

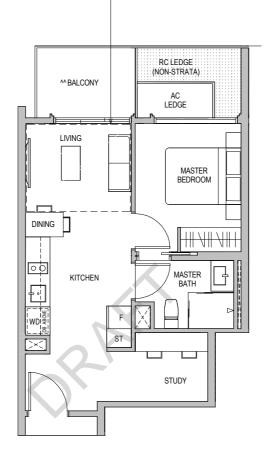


TYPE AS3a H2

59 SQM / 635 SQFT

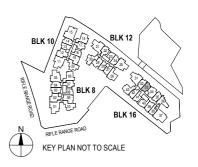
** AREA IS INCLUSIVE OF STRATA VOID AREA ABOVE LIVING AS PER DOTTED LINE

Block 16 #05-33



ST Storage Cabinet

- ^ The PES shall not be enclosed.
- A The balcony shall not be enclosed. Only approved balcony screens are to be used. For an illustration of the approved balcony screen, please refer to the diagram annexed hereto as "Annexure 1".

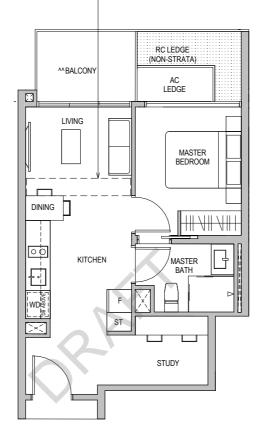


TYPE AS3a H3

54 SQM / 581 SQFT

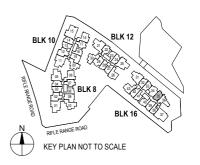
** AREA IS INCLUSIVE OF STRATA VOID AREA ABOVE LIVING AS PER DOTTED LINE

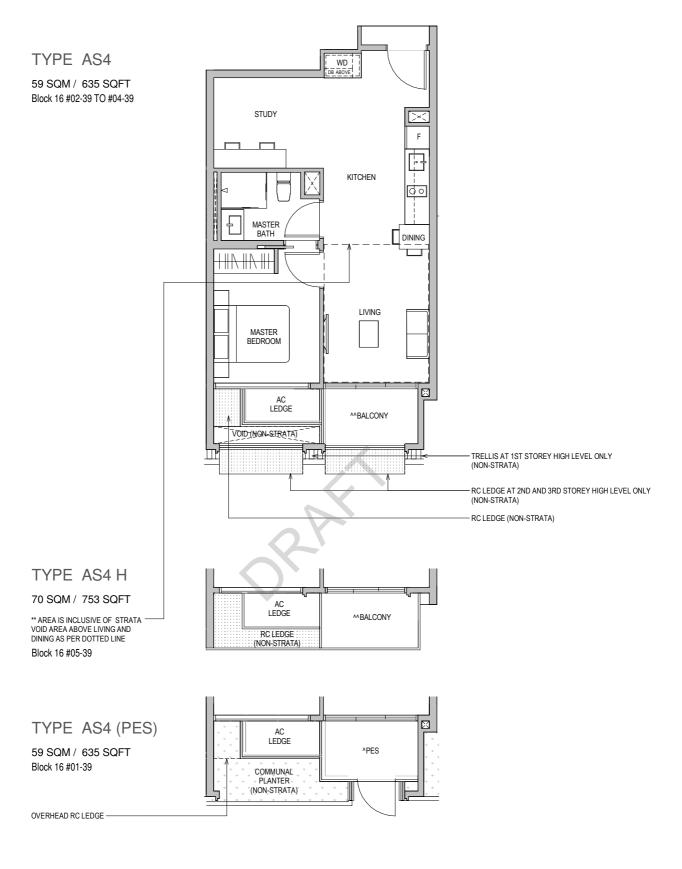
Block 16 #05-35




ST Storage Cabinet

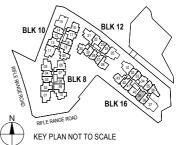
- ^ The PES shall not be enclosed.
- A The balcony shall not be enclosed. Only approved balcony screens are to be used. For an illustration of the approved balcony screen, please refer to the diagram annexed hereto as "Annexure 1".





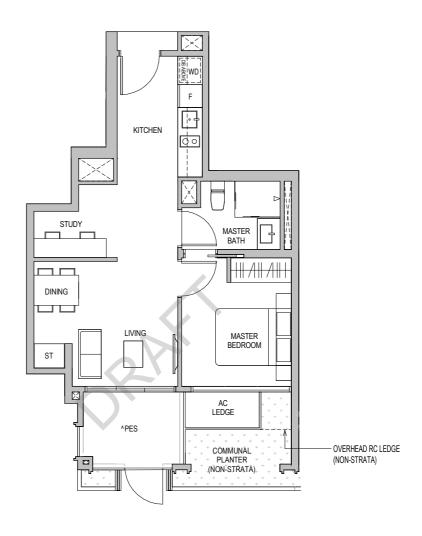


^{^^} The balcony shall not be enclosed. Only approved balcony screens are to be used. For an illustration of the approved balcony screen, please refer to the diagram annexed hereto as "Annexure 1".



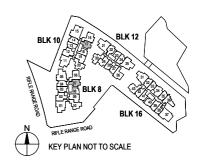
TYPE AS5 (PES)

55 SQM / 592 SQFT Block 08 #01-07 Block 10 #01-17



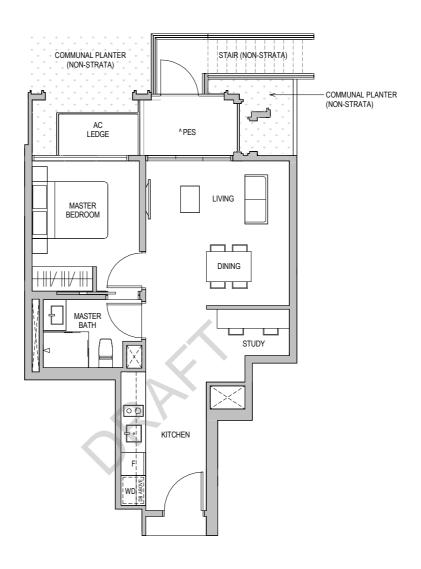
ST Storage Cabinet

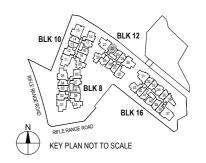
- ^ The PES shall not be enclosed.
- A The balcony shall not be enclosed. Only approved balcony screens are to be used. For an illustration of the approved balcony screen, please refer to the diagram annexed hereto as "Annexure 1".



TYPE AS6 (PES)

57 SQM / 614 SQFT Block 12 #01-22



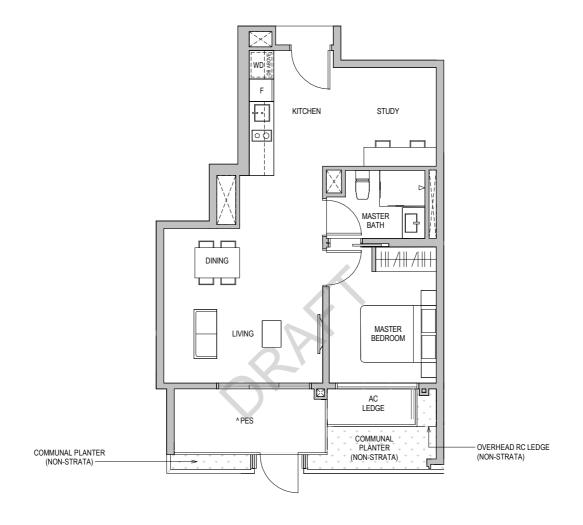


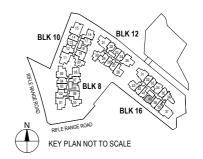
[^] The PES shall not be enclosed.

A The balcony shall not be enclosed. Only approved balcony screens are to be used. For an illustration of the approved balcony screen, please refer to the diagram annexed hereto as "Annexure 1".

TYPE AS7 (PES)

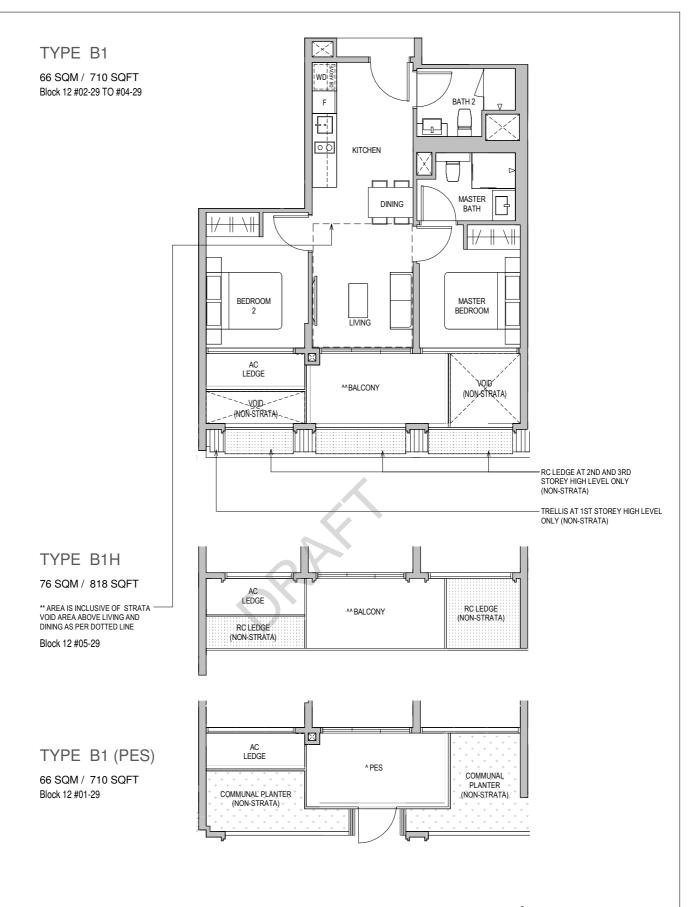
65 SQM / 700 SQFT Block 16 #01-40





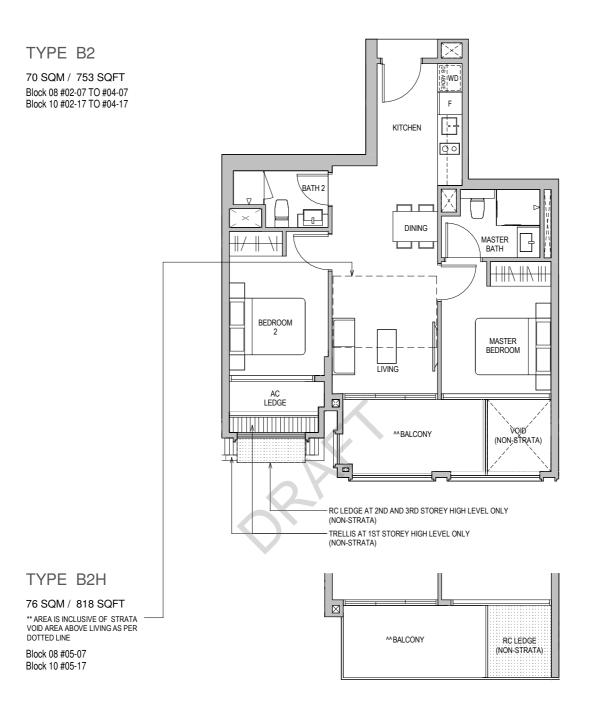
[^] The PES shall not be enclosed.

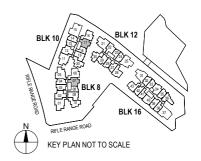
A The balcony shall not be enclosed. Only approved balcony screens are to be used. For an illustration of the approved balcony screen, please refer to the diagram annexed hereto as "Annexure 1".



- ^ The PES shall not be enclosed.
- ^^ The balcony shall not be enclosed. Only approved balcony screens are to be used. For an illustration of the approved balcony screen, please refer to the diagram annexed hereto as "Annexure 1".

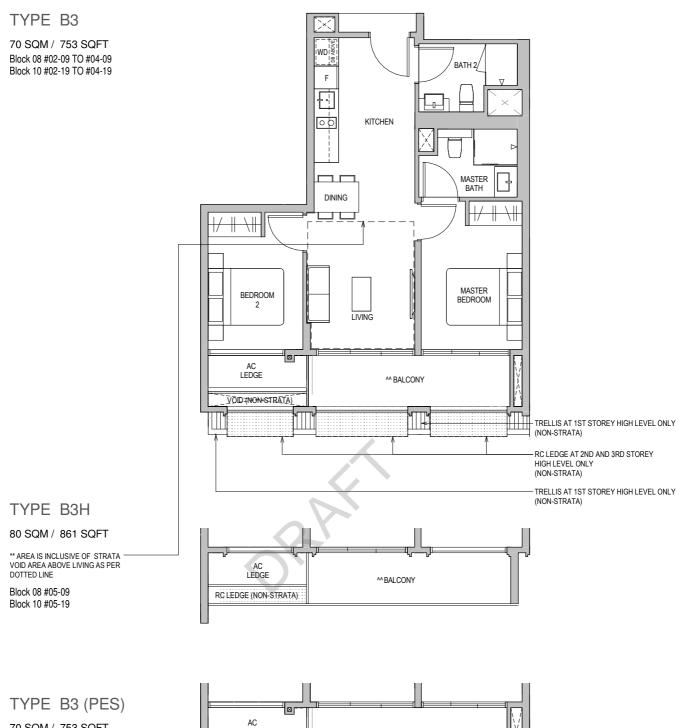




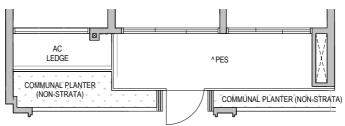


 $^{^{\}wedge}\,$ The PES shall not be enclosed.

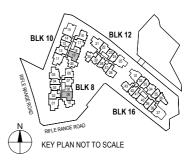
^{^^} The balcony shall not be enclosed. Only approved balcony screens are to be used. For an illustration of the approved balcony screen, please refer to the diagram annexed hereto as "Annexure 1".

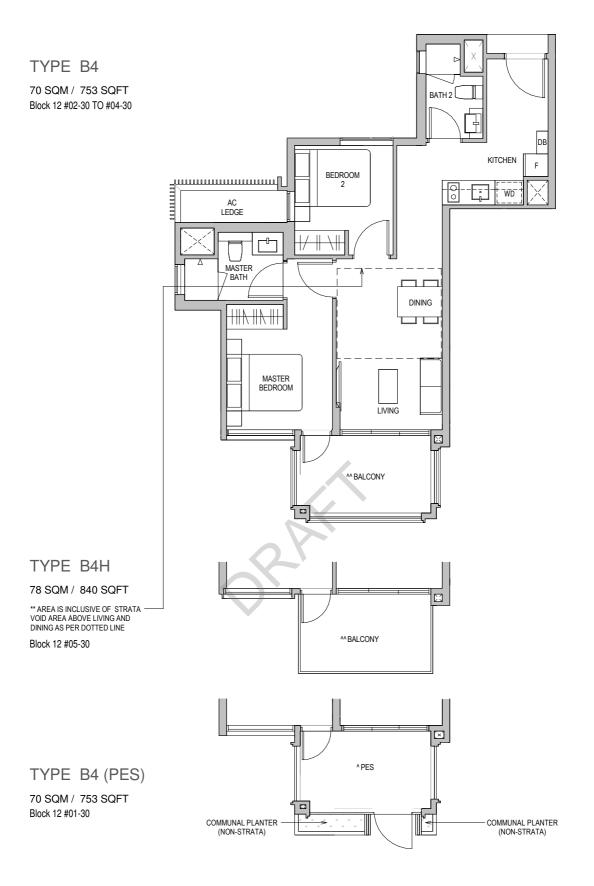


70 SQM / 753 SQFT Block 08 #01-09 Block 10 #01-19

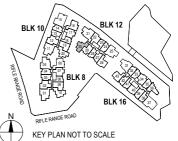


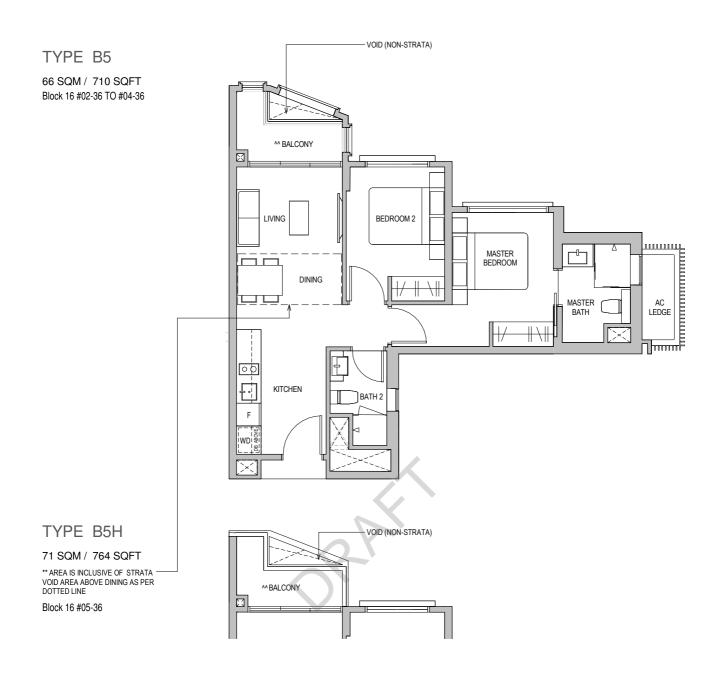
- ^ The PES shall not be enclosed.
- ^^ The balcony shall not be enclosed. Only approved balcony screens are to be used. For an illustration of the approved balcony screen, please refer to the diagram annexed hereto as "Annexure 1".





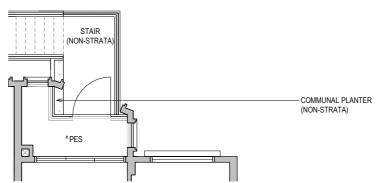
- $^{\wedge}\,$ The PES shall not be enclosed.
- A The balcony shall not be enclosed. Only approved balcony screens are to be used. For an illustration of the approved balcony screen, please refer to the diagram annexed hereto as "Annexure 1".



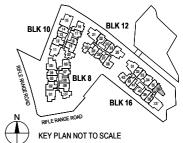


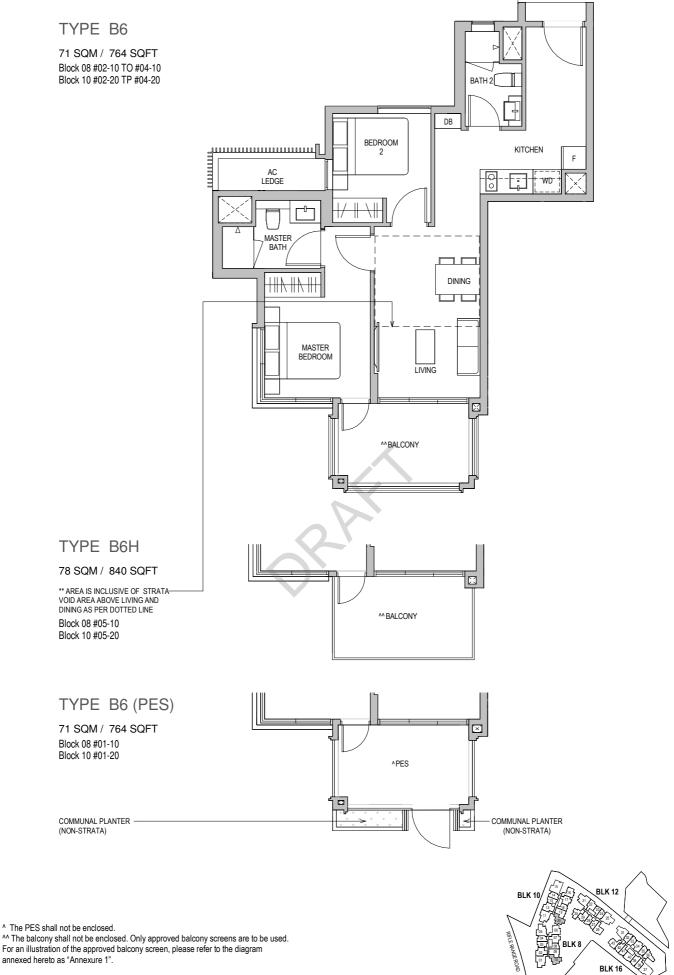
TYPE B5 (PES)

66 SQM / 710 SQFT Block 16 #01-36



- $^{\wedge}\,$ The PES shall not be enclosed.
- ^^ The balcony shall not be enclosed. Only approved balcony screens are to be used. For an illustration of the approved balcony screen, please refer to the diagram annexed hereto as "Annexure 1".

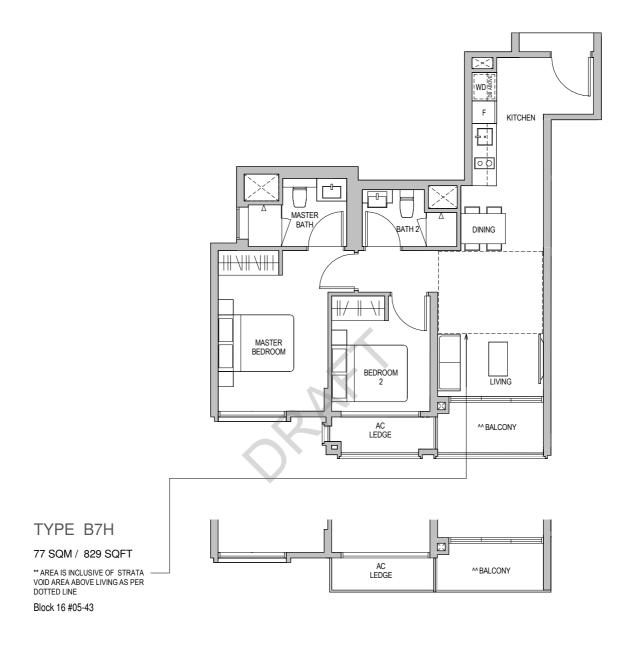


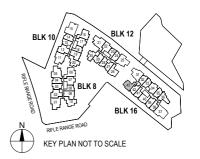


KEY PLAN NOT TO SCALE

TYPE B7

70 SQM / 753 SQFT Block 16 #02-43 to #04-43



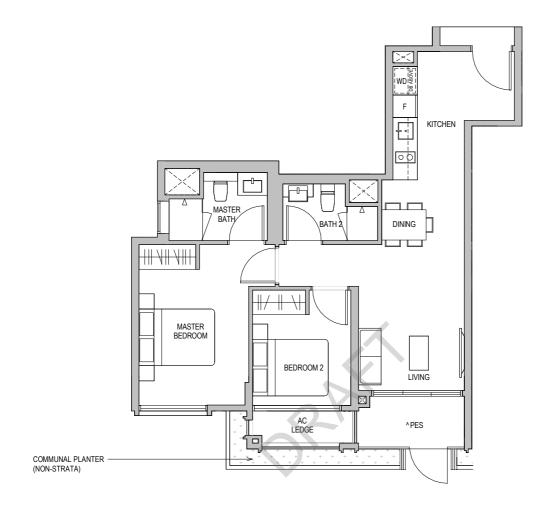


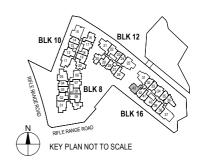
[^] The PES shall not be enclosed.

A The balcony shall not be enclosed. Only approved balcony screens are to be used. For an illustration of the approved balcony screen, please refer to the diagram annexed hereto as "Annexure 1".

TYPE B7 (PES)

70 SQM / 753 SQFT Block 16 #01-43





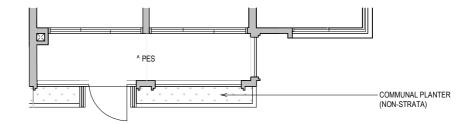
[^] The PES shall not be enclosed.

^{**}The balcony shall not be enclosed. Only approved balcony screens are to be used. For an illustration of the approved balcony screen, please refer to the diagram annexed hereto as "Annexure 1".

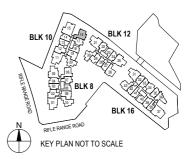
................ TYPE B8 76 SQM / 818 SQFT Block 10 #02-16 TO #04-16 KITCHEN 00 i§iwD AC LEDGE MASTER BATH ||| /|| /||| DINING MASTER BEDROOM LIVING BEDROOM 2 ^^ BALCONY TYPE B8H 84 SQM / 904 SQFT ** AREA IS INCLUSIVE OF STRATA ^^ BALCONY VOID AREA ABOVE LIVING AND DINING AS PER DOTTED LINE Block 10 #05-16

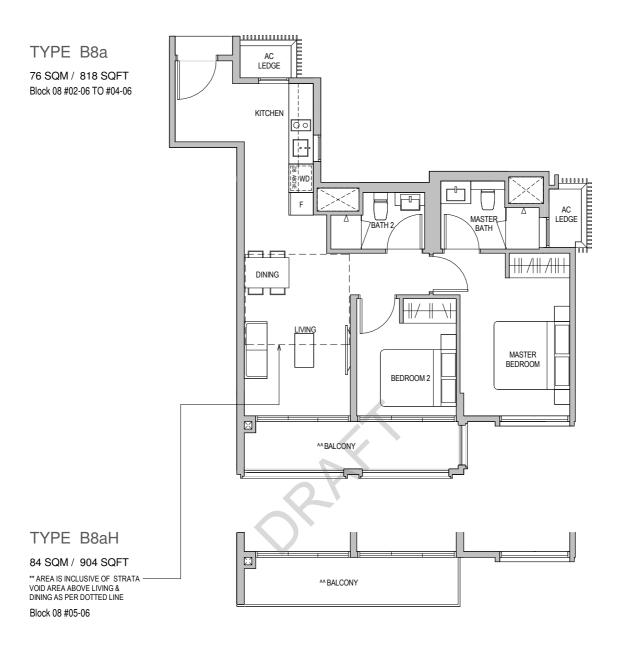
TYPE B8 (PES)

76 SQM / 818 SQFT Block 10 #01-16



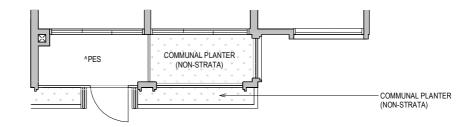
- ^ The PES shall not be enclosed.
- ^^ The balcony shall not be enclosed. Only approved balcony screens are to be used. For an illustration of the approved balcony screen, please refer to the diagram annexed hereto as "Annexure 1".



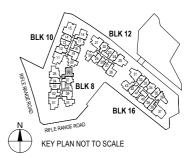


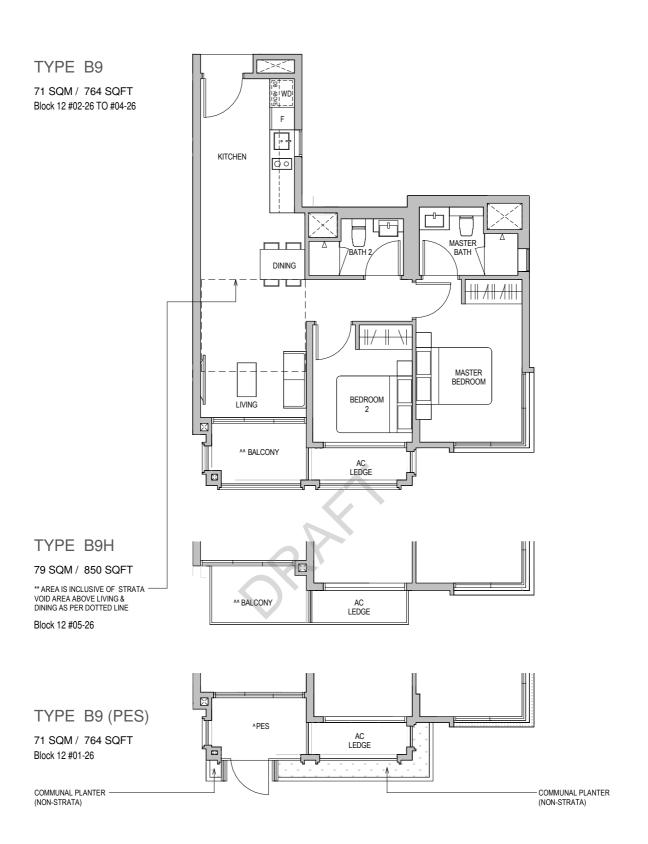
TYPE B8a (PES)


72 SQM / 775 SQFT Block 08 #01-06



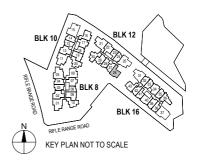
- ^ The PES shall not be enclosed.
- ^^ The balcony shall not be enclosed. Only approved balcony screens are to be used. For an illustration of the approved balcony screen, please refer to the diagram annexed hereto as "Annexure 1".

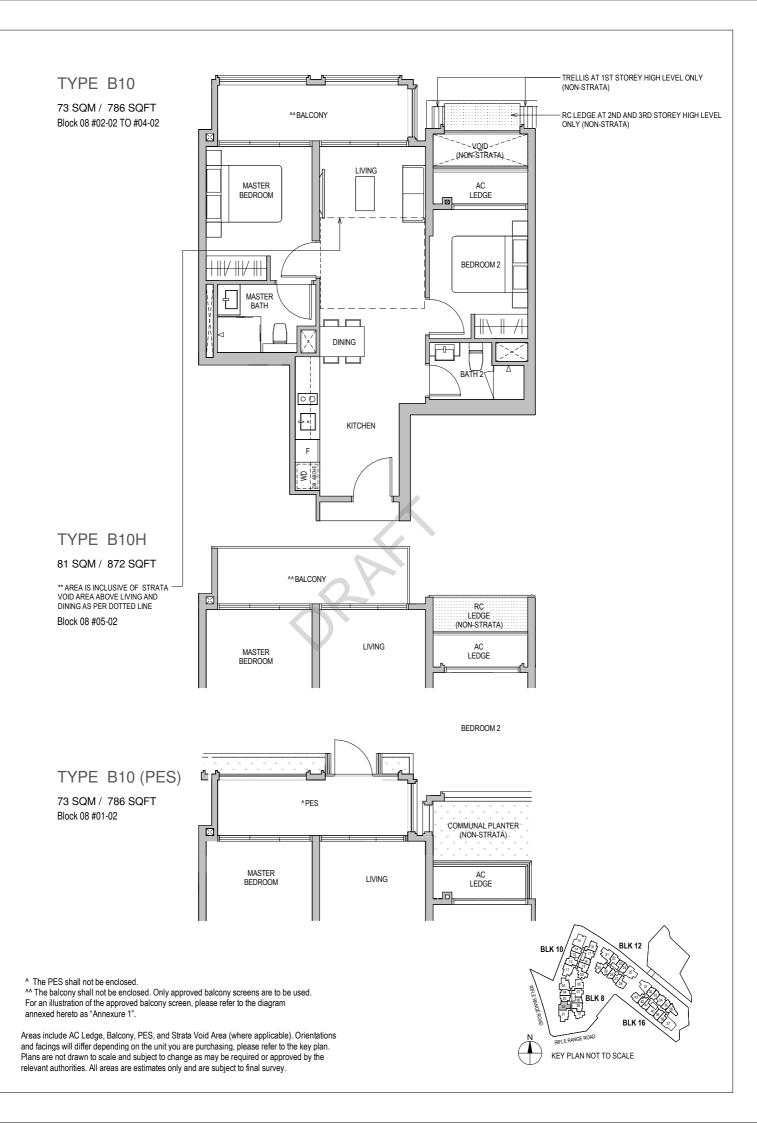






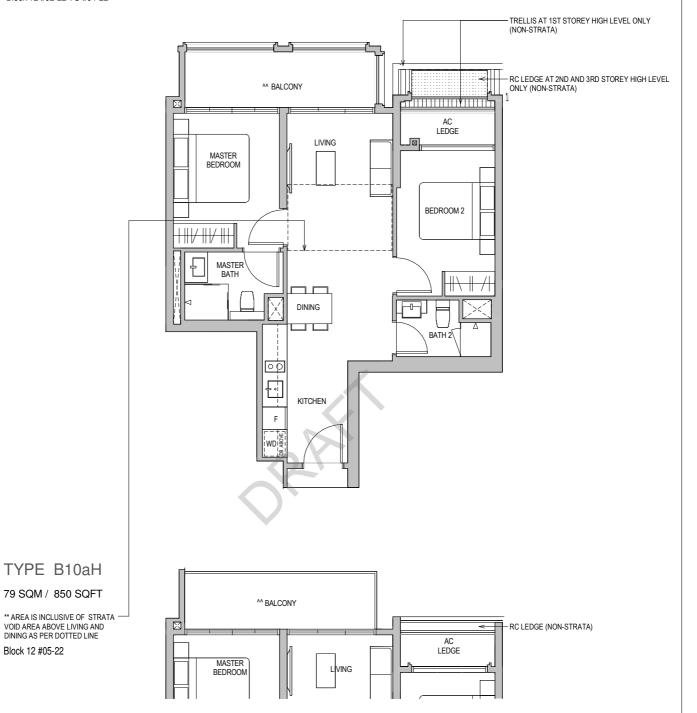
^{**}The balcony shall not be enclosed. Only approved balcony screens are to be used. For an illustration of the approved balcony screen, please refer to the diagram annexed hereto as "Annexure 1".



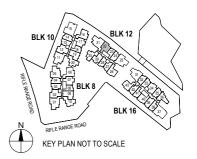


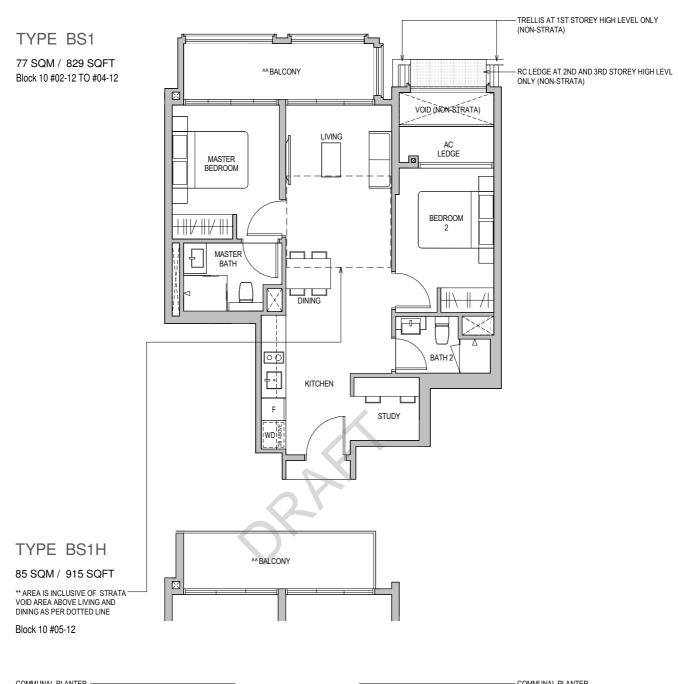
TYPE B10a

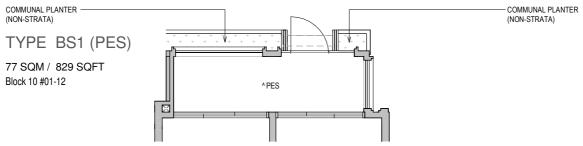
73 SQM / 786 SQFT Block 12 #02-22 TO #04-22



- $^{\wedge}\,$ The PES shall not be enclosed.
- ^^ The balcony shall not be enclosed. Only approved balcony screens are to be used. For an illustration of the approved balcony screen, please refer to the diagram annexed hereto as "Annexure 1".

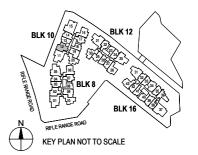


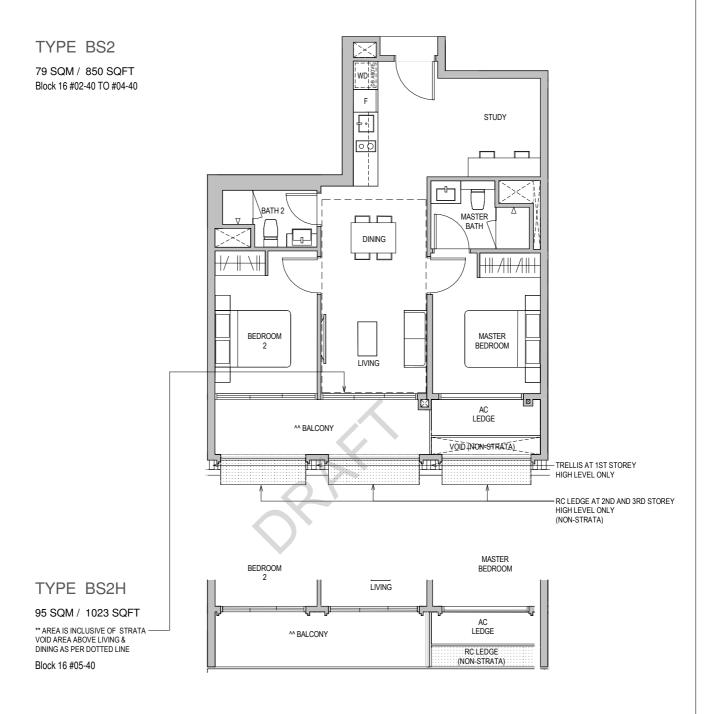


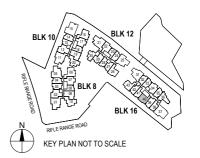


^ The PES shall not be enclosed.

^^ The balcony shall not be enclosed. Only approved balcony screens are to be used. For an illustration of the approved balcony screen, please refer to the diagram annexed hereto as "Annexure 1".

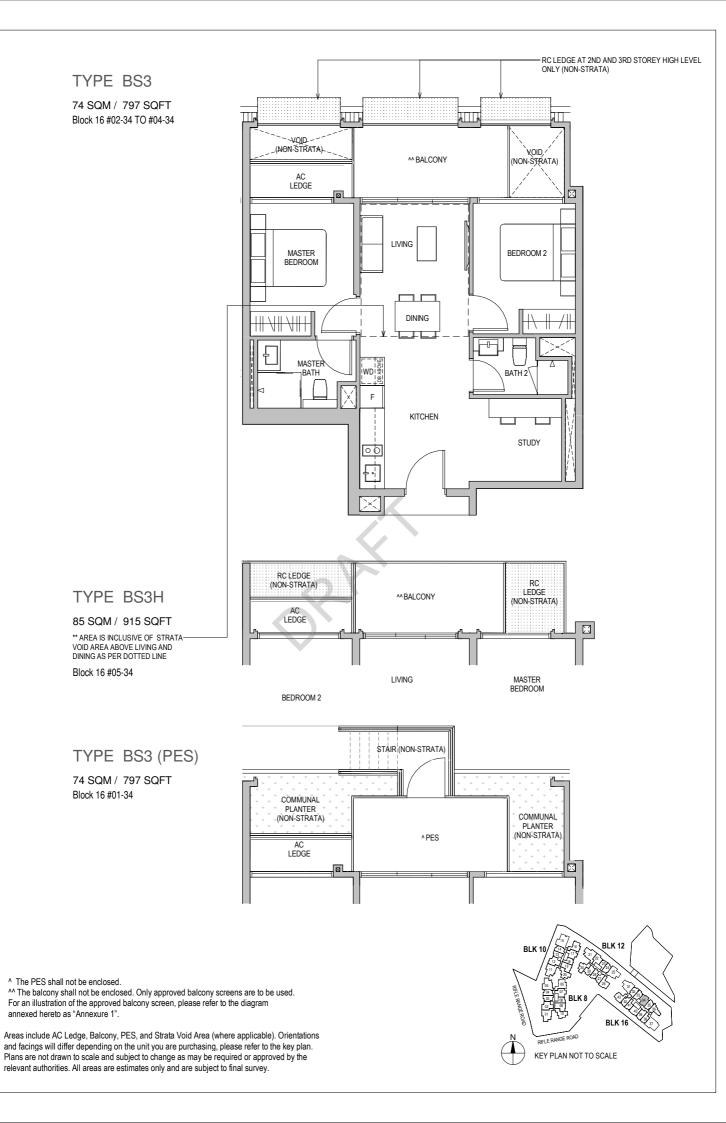


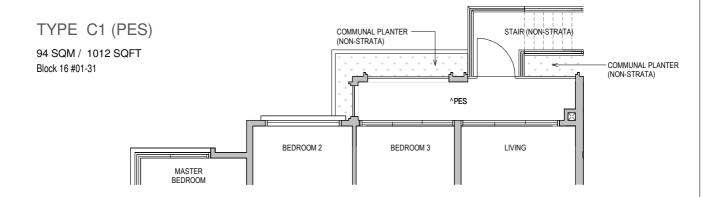




 $^{^{\}wedge}\,$ The PES shall not be enclosed.

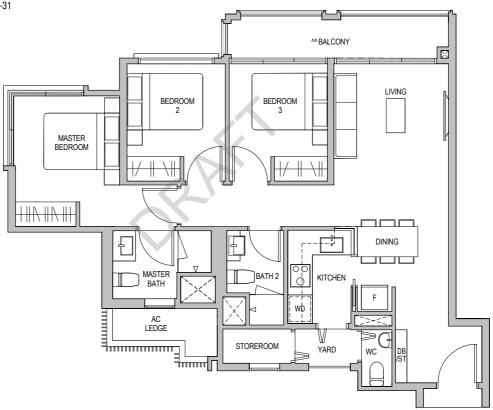
^{^^} The balcony shall not be enclosed. Only approved balcony screens are to be used. For an illustration of the approved balcony screen, please refer to the diagram annexed hereto as "Annexure 1".





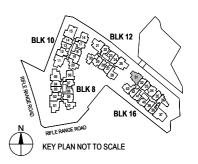
TYPE C1

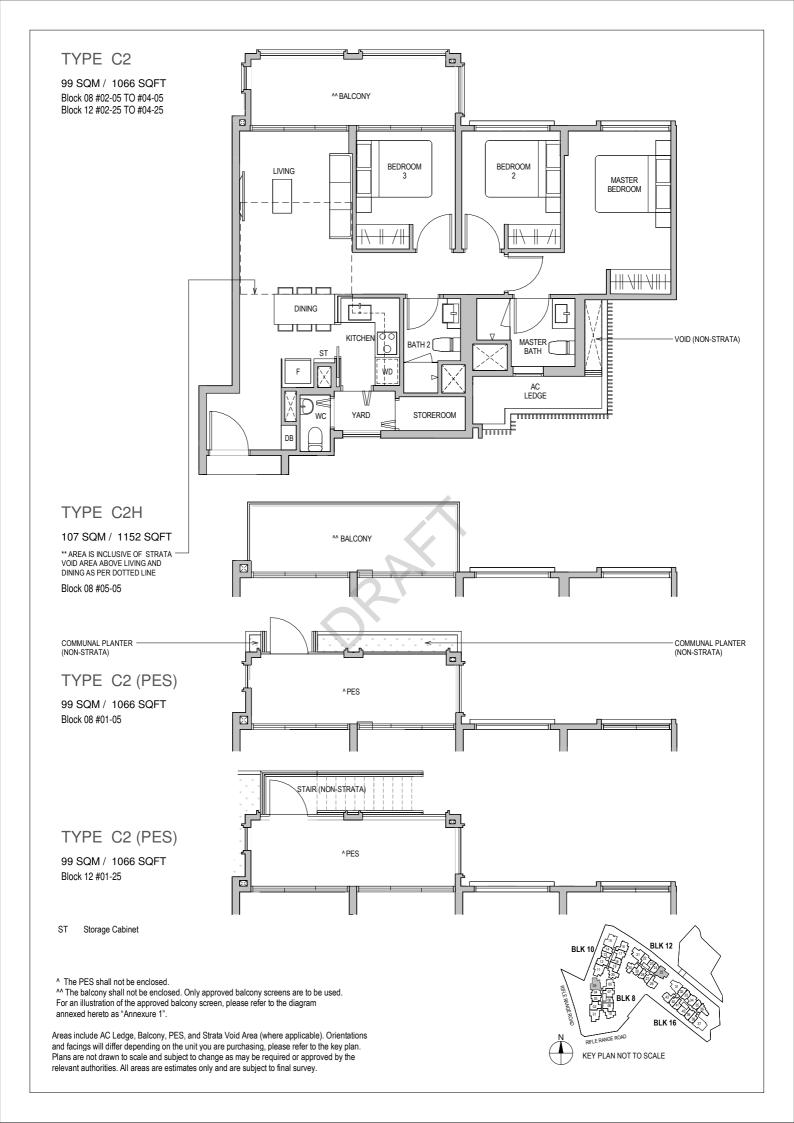
94 SQM / 1012 SQFT Block 16 #02-31 TO #04-31



ST Storage Cabinet

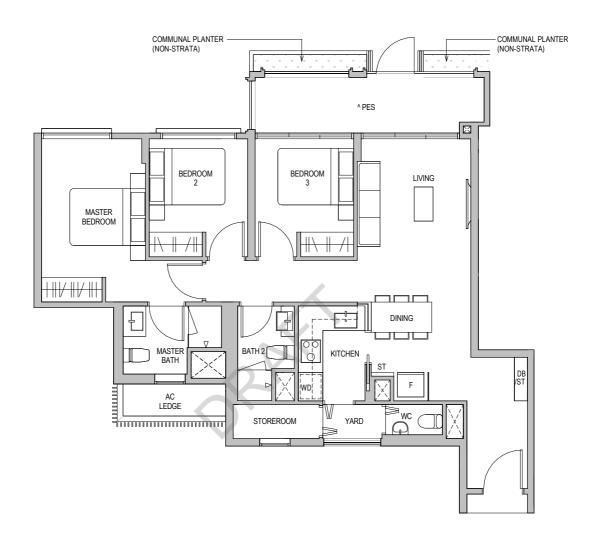
- $^{\wedge}\,$ The PES shall not be enclosed.
- ^^ The balcony shall not be enclosed. Only approved balcony screens are to be used. For an illustration of the approved balcony screen, please refer to the diagram annexed hereto as "Annexure 1".





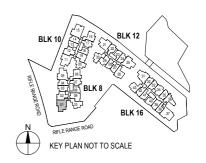
TYPE C3a (PES)

103 SQM / 1109 SQFT Block 08 #01-01



ST Storage Cabinet

- ^ The PES shall not be enclosed.
- A The balcony shall not be enclosed. Only approved balcony screens are to be used. For an illustration of the approved balcony screen, please refer to the diagram annexed hereto as "Annexure 1".



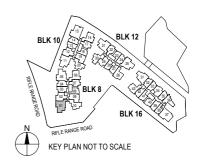
TYPE C3a

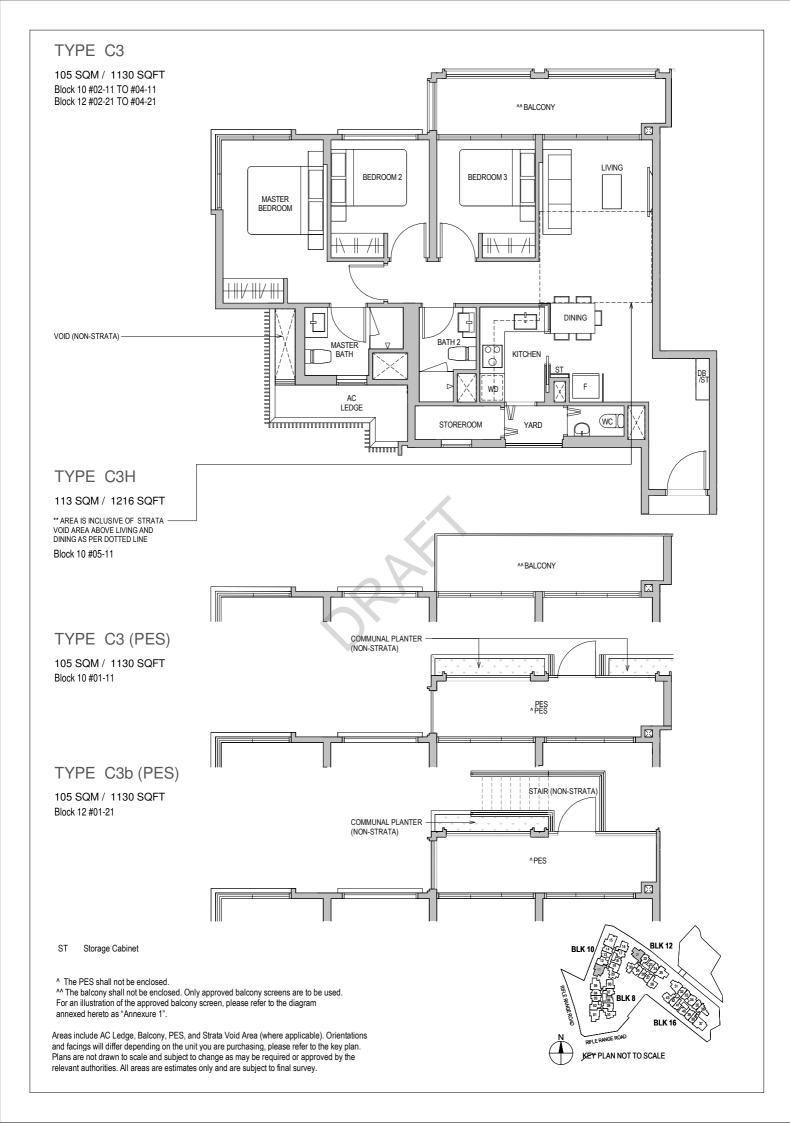
103 SQM / 1109 SQFT Block 08 #02-01 TO #04-01



ST Storage Cabinet

- ^ The PES shall not be enclosed.
- A The balcony shall not be enclosed. Only approved balcony screens are to be used. For an illustration of the approved balcony screen, please refer to the diagram annexed hereto as "Annexure 1".

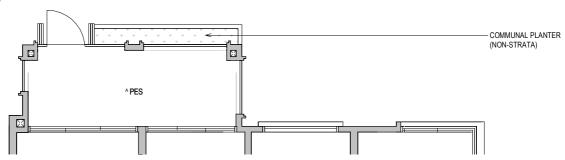




TYPE D1 (PES)

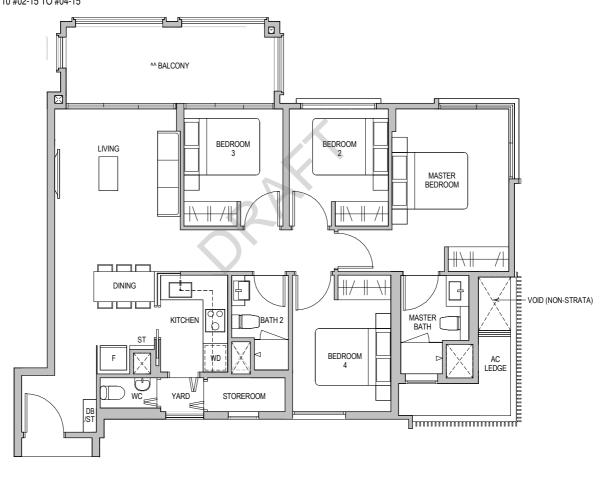
116 SQM / 1249 SQFT

Block 10 #01-15



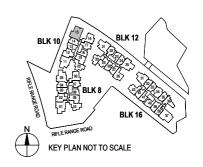
TYPE D1

116 SQM / 1249 SQFT Block 10 #02-15 TO #04-15



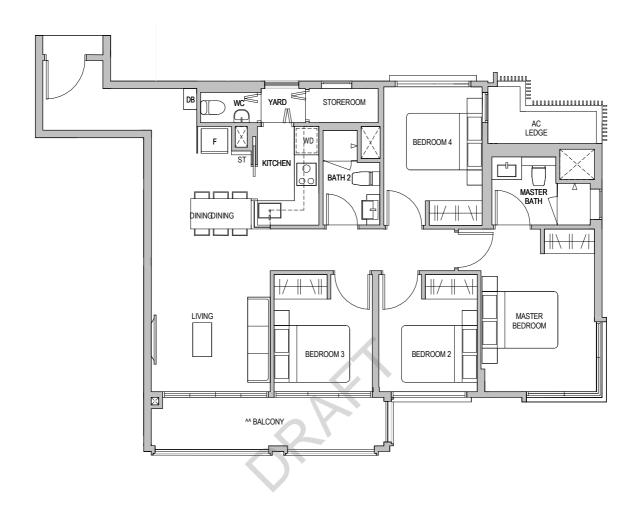
ST Storage Cabinet

- ^ The PES shall not be enclosed.
- ^^ The balcony shall not be enclosed. Only approved balcony screens are to be used. For an illustration of the approved balcony screen, please refer to the diagram annexed hereto as "Annexure 1".

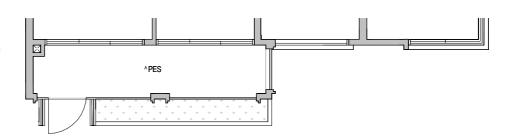


TYPE D2

113 SQM / 1216 SQFT Block 16 #02-37 TO #04-37

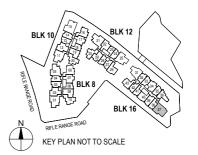


TYPE D2 (PES) 113 SQM / 1216 SQFT Block 16 #01-37



ST Storage Cabinet

- ^ The PES shall not be enclosed.
- A The balcony shall not be enclosed. Only approved balcony screens are to be used. For an illustration of the approved balcony screen, please refer to the diagram annexed hereto as "Annexure 1".



TYPE PHC1

143 SQM / 1539 SQFT

Block 16 #05-31

** AREA IS INCLUSIVE OF STRATA VOID AREA ABOVE LIVING, DINING AND STAIRS ** AREA IS INCLUSIVE OF STRATA VOID AREA ABOVE AS PER DOTTED LINE LIVING AND DINING AS PER ^^ BALCONY \boxtimes BEDROOM LIVING DINING BEDROOM ++||/||/|| KITCHEN STORE BATH 2 LEL O WD YARD LOWER PENTHOUSE LEVEL MASTER BATH ** AREA IS INCLUSIVE OF STRATA

MASTER BEDROOM

^^ BALCONY

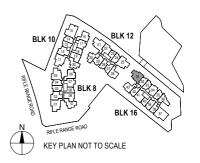
Storage Cabinet

- ^ The PES shall not be enclosed.
- ^^ The balcony shall not be enclosed. Only approved balcony screens are to be used. For an illustration of the approved balcony screen, please refer to the diagram annexed hereto as "Annexure 1".

RC LEDGE (NON-STRATA)

UPPER PENTHOUSE LEVEL

Areas include AC Ledge, Balcony, PES, and Strata Void Area (where applicable). Orientations and facings will differ depending on the unit you are purchasing, please refer to the key plan. Plans are not drawn to scale and subject to change as may be required or approved by the relevant authorities. All areas are estimates only and are subject to final survey.

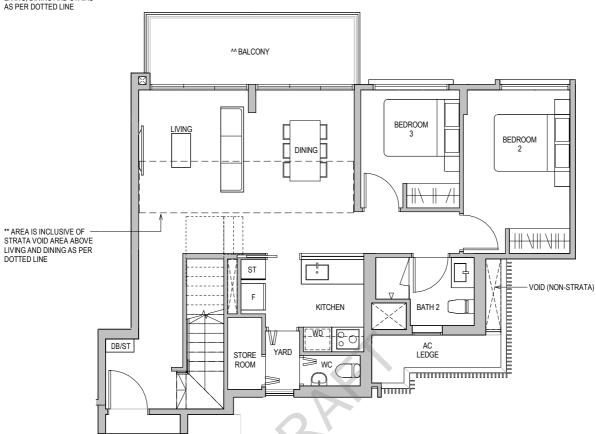


VOID AREA ABOVE STAIRCASE AS PER DOTTED LINE

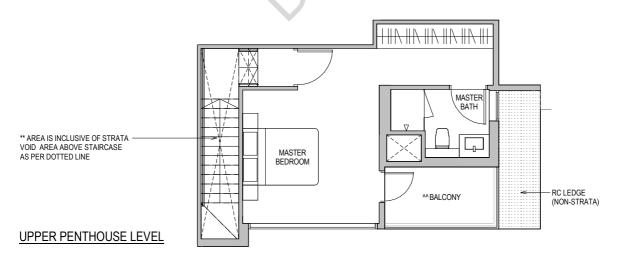
TYPE PHC2

149 SQM / 1604 SQFT Block 12 #05-25

** AREA IS INCLUSIVE OF STRATA VOID AREA ABOVE LIVING, DINING AND STAIRS

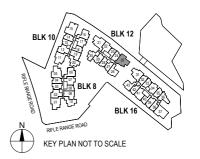


LOWER PENTHOUSE LEVEL



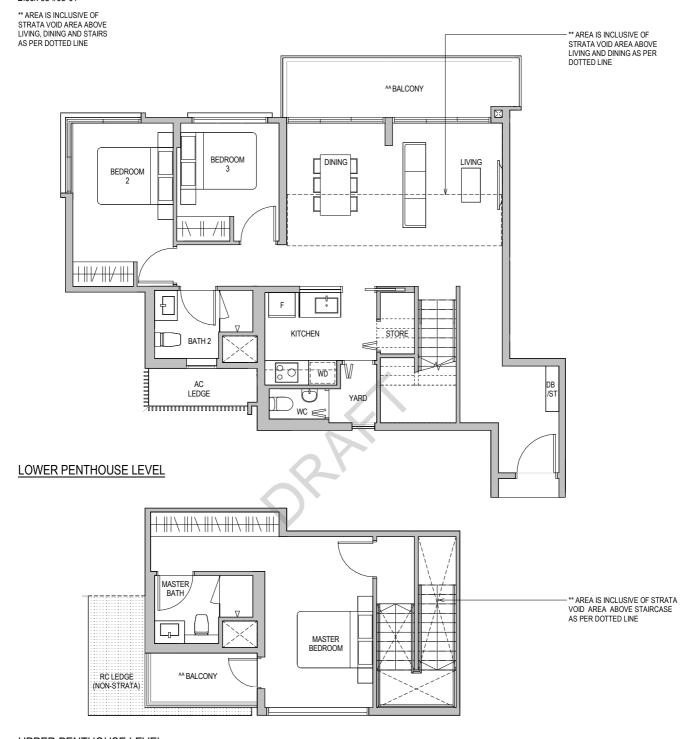
ST Storage Cabinet

- ^ The PES shall not be enclosed.
- ^^ The balcony shall not be enclosed. Only approved balcony screens are to be used. For an illustration of the approved balcony screen, please refer to the diagram annexed hereto as "Annexure 1".



TYPE PHC3a

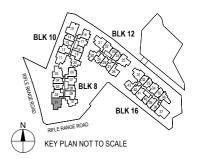
153 SQM / 1647 SQFT Block 08 #05-01



UPPER PENTHOUSE LEVEL

ST Storage Cabinet


- $^{\wedge}\,$ The PES shall not be enclosed.
- ^^ The balcony shall not be enclosed. Only approved balcony screens are to be used. For an illustration of the approved balcony screen, please refer to the diagram annexed hereto as "Annexure 1".



TYPE PHC3

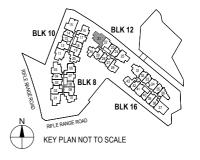
146 SQM / 1572 SQFT

Block 12 #05-21



ST Storage Cabinet

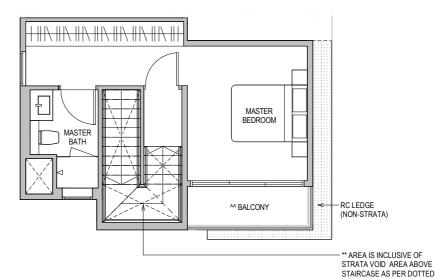
- ^ The PES shall not be enclosed.
- ^^ The balcony shall not be enclosed. Only approved balcony screens are to be used. For an illustration of the approved balcony screen, please refer to the diagram annexed hereto as "Annexure 1".



TYPE PHD1

161 SQM / 1733 SQFT Block 10 #05-15

** AREA IS INCLUSIVE OF STRATA VOID AREA ABOVE LIVING, DINING AND STAIRS AS PER DOTTED LINE



UPPER PENTHOUSE LEVEL

** AREA IS INCLUSIVE OF STRATA VOID AREA ABOVE LIVING AND DINING AS PER DOTTED LINE ^^ BALCONY BEDROOM LIVING BEDROOM DINING BEDROOM (NON-STRATA)

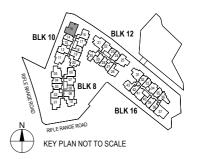
AC
LEDGE KITCHEN BATH 2 YARD STOREROOM

LOWER PENTHOUSE LEVEL

ST Storage Cabinet

- ^ The PES shall not be enclosed.
- ^^ The balcony shall not be enclosed. Only approved balcony screens are to be used. For an illustration of the approved balcony screen, please refer to the diagram annexed hereto as "Annexure 1".

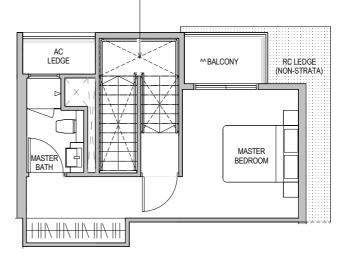
DB /ST



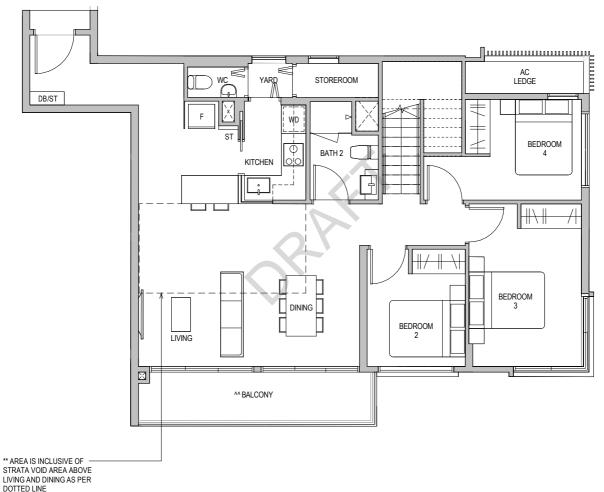
TYPE PHD2

161 SQM / 1733 SQFT Block 16 #05-37

** AREA IS INCLUSIVE OF STRATA VOID AREA ABOVE LIVING, DINING AND STAIRS AS PER DOTTED LINE ** AREA IS INCLUSIVE OF STRATA VOID AREA ABOVE STAIRCASE AS PER DOTTED LINE



UPPER PENTHOUSE LEVEL



LOWER PENTHOUSE LEVEL

ST Storage Cabinet

- $^{\wedge}\,$ The PES shall not be enclosed.
- ^^ The balcony shall not be enclosed. Only approved balcony screens are to be used. For an illustration of the approved balcony screen, please refer to the diagram annexed hereto as "Annexure 1".

